

Some Possibilities with Polarized Targets

D. Keller UVA

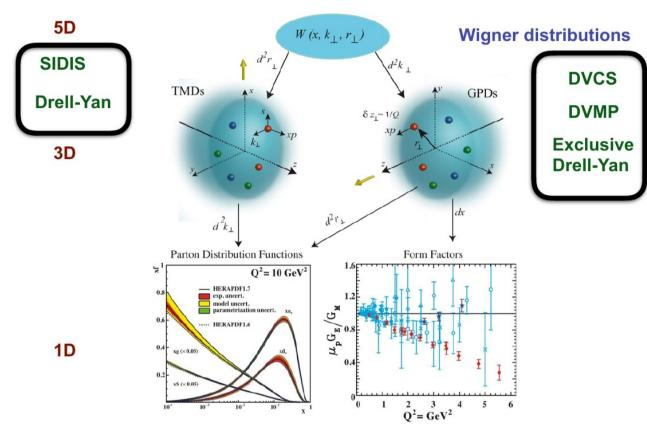


Outline

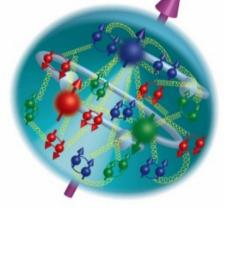
- Understanding Internal Structure
- Introduction to The Target
- Spin-1 Solid Polarized Target
- High Intensity Photon Source
- Conclusion

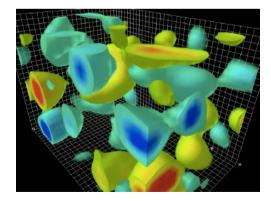


Understanding Dynamics




- Need Additional Tools
- Need Complete Framework





What is a Solid Polarized Target

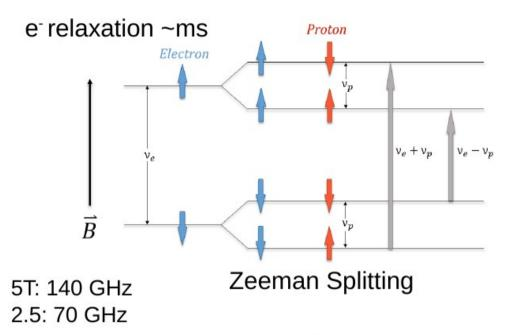


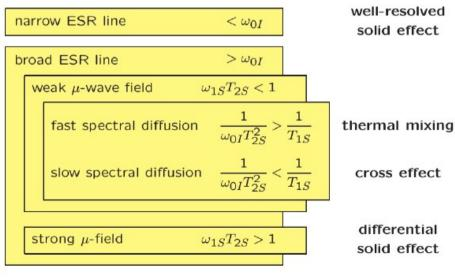


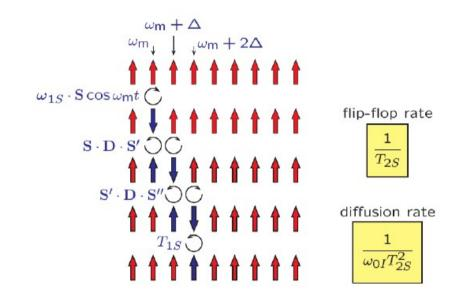
- A marriage of sciences for the purpose of optimizing the over all figure of merit of Nuclear/Particle Spin Physics
- Use of high density, high polarizability, with high interaction rate in fixed target experiments

Dynamic Nuclear Polarization

Add Free Radicals, cool sample, RF-sample in B-field



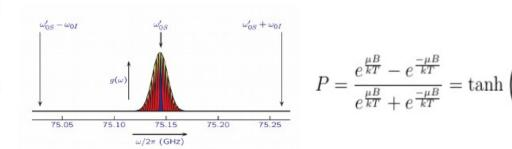




- Transfer of spin polarization from electrons to nuclei
- Electrons 1K 2.5T ~92%

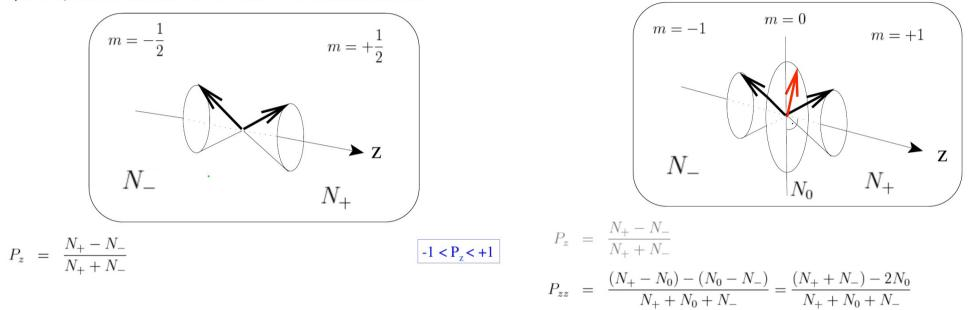
Protons 1K 2.5T ~0.25%

Narrow ESR width will help optimize



Spin Polarization

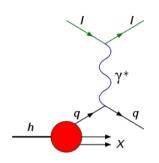
Spin-1/2 system in B-field leads to 2 sublevels due to Zeeman interaction



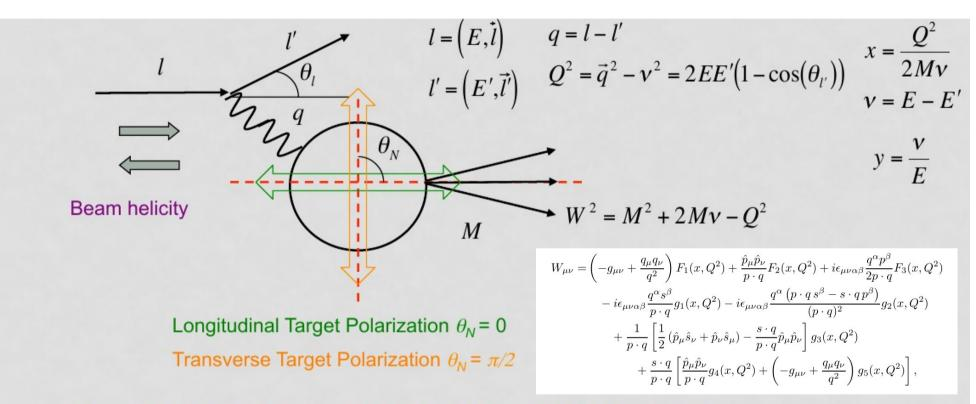
Defining Polarization

Spin-1 $P_{zz} = +1$ $P_{zz} = -2$ Pure Vector Polarization Pure Tensor Polarization m=0 level depopulated All spins in the m=0 level

 $-2 < P_{zz} < +1$



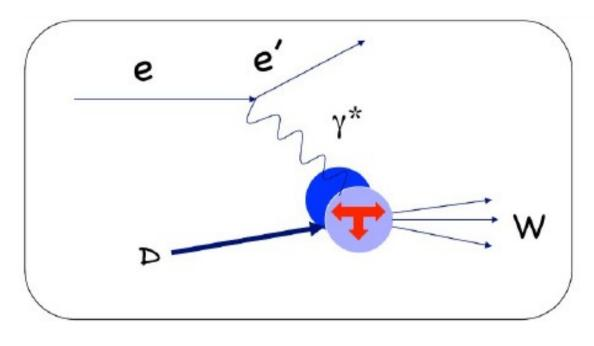
Polarized DIS



Asymmetries in the scattering of polarized leptons on polarized nucleons most sensitive to spin structure functions g_1 and g_2

$$\frac{d^2\sigma^{\uparrow\uparrow(\Downarrow)}}{d\Omega dE'} = \frac{d^2\sigma}{d\Omega dE'} - (+)\frac{2\alpha^2 E'}{Q^2 E} \left(\frac{E + E'\cos\theta}{M\nu}g_1(x,Q^2) - \frac{Q^2}{M\nu^2}g_2(x,Q^2)\right)$$

Novel Targets for Novel Physics



$$W_{\mu\nu} = -F_1 g_{\mu\nu} + F_2 \frac{P_\mu P_\nu}{\nu}$$

Construct the most general Tensor W consistent with Lorentz and gauge invariance

Frankfurt & Strikman (1983) Hoodbhoy, Jaffe, Manohar (1989)

		Nucleon	Deuteron
	F_1	$\frac{1}{2}\sum_{q}e_{q}^{2}\left[q_{\uparrow}^{\frac{1}{2}}+q_{\uparrow}^{-\frac{1}{2}}\right]$	$\tfrac{1}{3}\sum_{q}e_{q}^{2}\left[q_{\uparrow}^{1}+q_{\uparrow}^{-1}+q_{\uparrow}^{0}\right]$
$-F_1g_{\mu\nu}+F_2\frac{P_\mu P_\nu}{\nu}$	g_1	$\frac{1}{2}\sum_{q}e_{q}^{2}[q_{\uparrow}^{\frac{1}{2}}-q_{\downarrow}^{\frac{1}{2}}]$	$rac{1}{2}\sum_{q}e_{q}^{2}\left[q_{\uparrow}^{1}-q_{\downarrow}^{1} ight]$
$\nu = 19\mu\nu + 12$ ν	b_1		$rac{1}{2}\sum_{q}e_{q}^{2}\left[2q_{\uparrow}^{0}-(q_{\uparrow}^{1}+q_{\uparrow}^{-1}) ight]$
$+i\frac{g_1}{2}\epsilon_{\mu\nu\lambda\sigma}q^\lambda s^\sigma + i\frac{g_2}{2}\epsilon_{\mu\nu\lambda\sigma}q^\lambda(p+i)$	qs'	$(\sigma - s \cdot q p^{\sigma})$	


$$\frac{1}{2} b_{1}r_{\mu\nu} + \frac{1}{6}b_{2}(s_{\mu\nu} + t_{\mu\nu} + u_{\mu\nu}) \\ - \frac{1}{2}b_{3}(s_{\mu\nu} - u_{\mu\nu}) + \frac{1}{2}b_{4}(s_{\mu\nu} - t_{\mu\nu})$$
 Tensor Polarization

Probing Polarization of Partons

Resulting in the spin structure observed in the nuclear spin

- *q*^o : Probability to scatter from a quark (any flavor) carrying momentum fraction x while the *Deuteron* is in state *m*=0
- q^1 : Probability to scatter from a quark (any flavor) carrying momentum fraction x while the *Deuteron* is in state |m| = 1

$$b_1(x) = \frac{q^0(x) - q^1(x)}{2}$$





Tensor-Polarized Structure

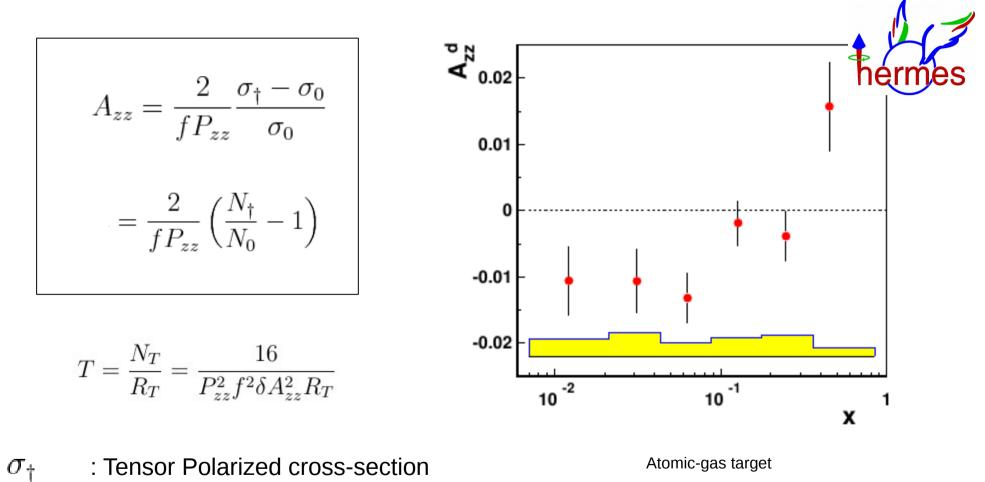
Magnetic Moment(D) ~ Magnetic Moment(p)+Magnetic Moment(n)

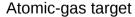
S wave:
$$\delta_T q_i(x,Q^2) = q_i^0 - \frac{q_i^1 + q_i^{-1}}{2} = 0, \ b_1 = \frac{1}{2} \sum_i e_{ii}^2 (\delta_T q_i(x,Q^2) + \delta_T \overline{q}_i(x,Q^2)) = 0$$

S-D Mix: $\delta_T q_i(x,Q^2) = q_i^0 - \frac{q_i^1 + q_i^{-1}}{2} \neq 0, \ b_1 = \frac{1}{2} \sum_i e_{ii}^2 (\delta_T q_i(x,Q^2) + \delta_T \overline{q}_i(x,Q^2)) \neq 0$

where q^m is patron distribution function in hadron spin-m state.

Extraction of Observable





: Unpolarized cross-section σ_0

: Tensor Polarized cross-section

 P_{zz} : Tensor Polarization

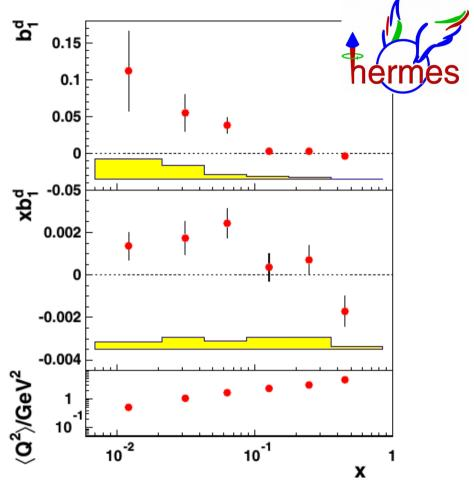
	Hermes	JLAB
P_{zz}	0.8	0.2
Dilution	0.9	0.30
$L(cm^{-2}s^{-1})$	10^{31}	10^{35}

 $b_1 = -\frac{3}{2}F_1^d A_{zz}$

Extraction of Observable

Hermes data show that b_1 is not as small as the prediction for the S-D mixture proposal

 $xb_1 \sim 10^{-4}$ **Creation of magnitude difference** $xb_1 \sim 10^{-3}$ in HERMES data



 $b_1 = -\frac{3}{2}F_1^d$

 $\int_{0.002}^{0.85} b_1(x) dx = [1.05 \pm 0.34(stat) \pm 0.35(sys)] \times 10^{-2}$ $\int_{0.02}^{0.85} b_1(x) dx = [0.35 \pm 0.10(stat) \pm 0.18(sys)] \times 10^{-2}$

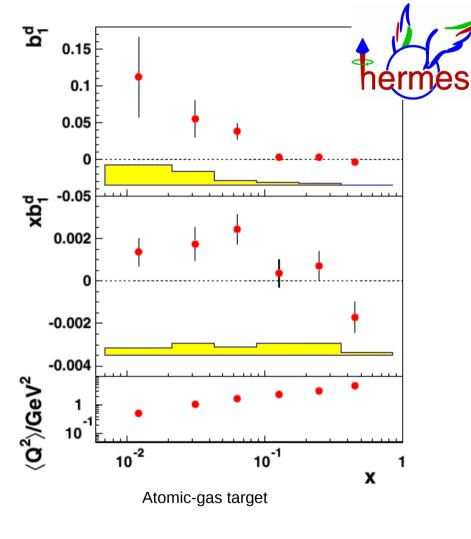
Extraction of Observable

$$A_{zz} = \frac{2}{fP_{zz}} \frac{\sigma_{\dagger} - \sigma_{0}}{\sigma_{0}}$$
$$= \frac{2}{fP_{zz}} \left(\frac{N_{\dagger}}{N_{0}} - 1\right)$$

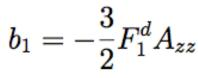
$$T = \frac{N_T}{R_T} = \frac{16}{P_{zz}^2 f^2 \delta A_{zz}^2 R_T}$$

 σ_{\dagger} : Tensor Polarized cross-section

- σ_0 : Unpolarized cross-section
- P_{zz} : Tensor Polarization



	Hermes	JLAB
P_{zz}	0.8	0.2
Dilution	0.9	0.30
$L(cm^{-2}s^{-1})$	10^{31}	10^{35}



Very Unexpected Result

$$\int b_1(x)dx = 0$$

if the sea quark tensor polarization vanishes

 $\int_{0.0002}^{0.85} b_1(x) dx = 0.0105 \pm 0.0034 \pm 0.0035$

Efremov and Teryaev (1982, 1999)

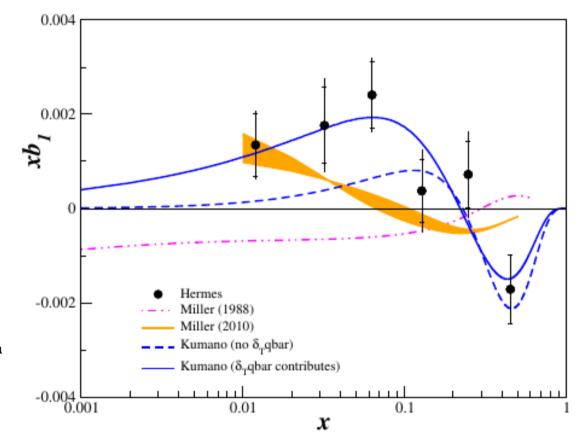
Gluons (spin 1) contribute to both moments

Quarks satisfy the first moment, but

Gluons may have a non-zero first moment!

2nd moment more likely to be satisfied experimentally since the collective glue is suppessed compared to the sea

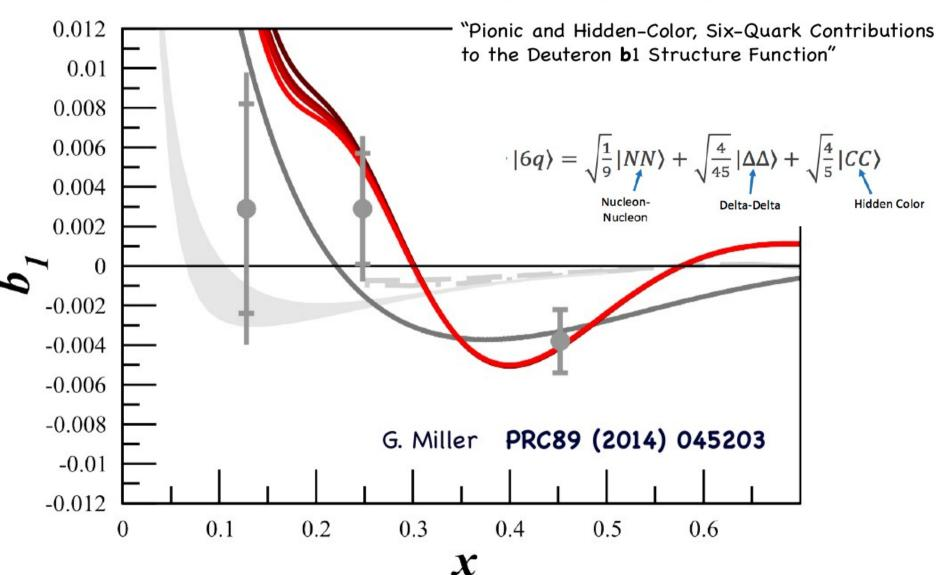
Study of b_1 allows to discriminate between deuteron components with different spins (quarks vs gluons)



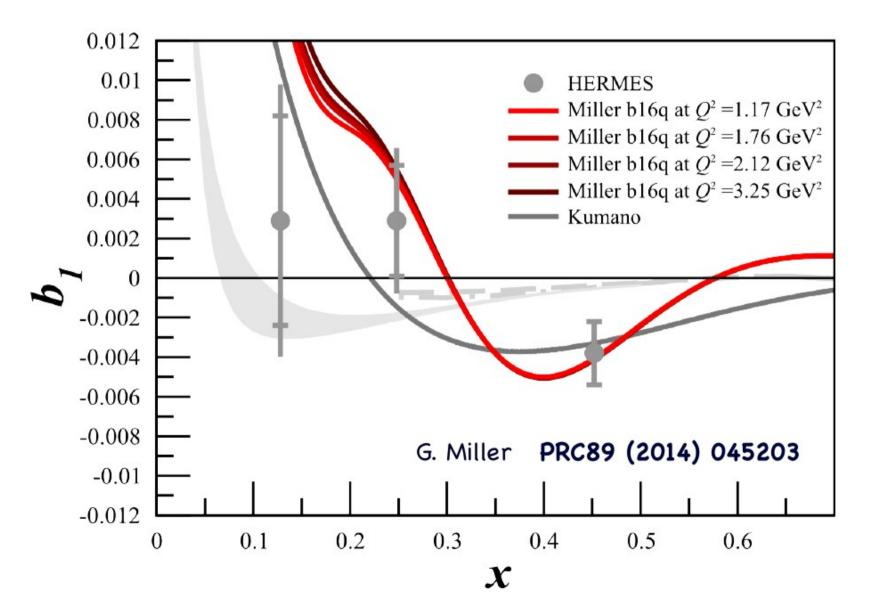
no conventional nuclear mechanism can reproduce the Hermes data

Hidden Color

G. Miller PRC89 (2014) 045203



Hidden Color



Systematics

Charge Determination

< 2 x 10⁻⁴, mitigated by thermal isolation of BCMs and addition of 1 kW Faraday cup

Luminosity

δξ

< 1 x 10⁻⁴, monitored by Hall C lumi

<u>Target dilution and length</u> step like changes observable in polarimetry < 1 x 10⁻⁴

Beam Position Drift effect on Acceptance

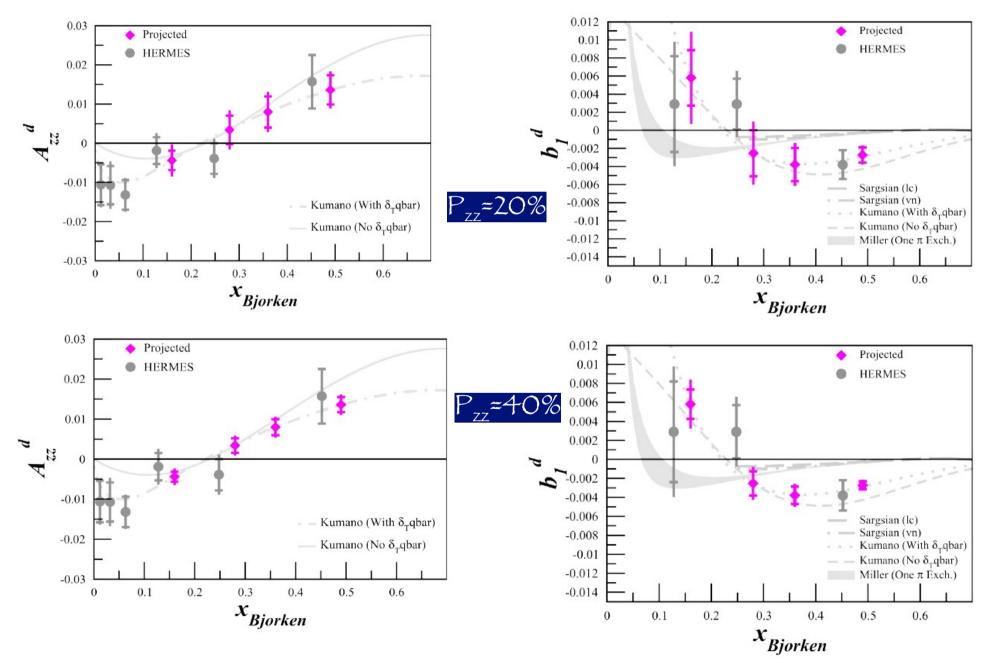
< 1 x 10⁻⁴ (we can control the beam to 0.1 mm, raster over 2cm diameter)

Effect of using polarized beam < 2.2 x 10⁻⁵, using parity feedback

Impact on the observable

$$\delta A_{zz} = \pm \frac{2}{f P_{zz} \sqrt{N_{cycles}}} \delta \xi$$

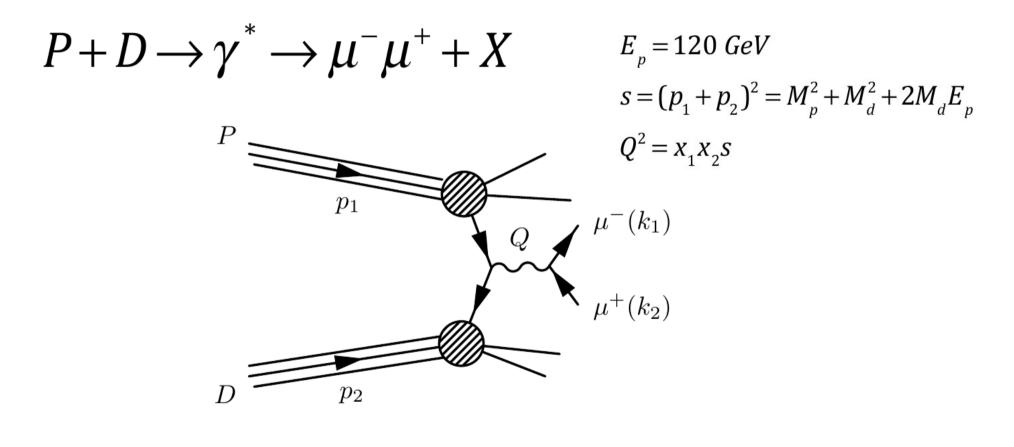
Projected Results



The DY Effort

- 2010 First Discussion with Kumano
 - Possibility of DY access PRD 59 (1999) 094026 PRD 60 (1999) 054018
- Sparked Interest
 - S. Kumano, S. Phys.Rev. D82 (2010) 017501
 - S. Kmano 2014 J. Phys.: Conf. Ser. 543 012001
 - S. Kumano et al. Phys.Rev. D94 (2016) no.5, 054022
 - S. Kumano arXiv:1702.01477
 - S. Kumano arXiv:1902.04712

Drell-Yan Process



 $W_{\mu\nu} = \int \frac{d^4\xi}{(2\pi)^4} e^{iQ\xi} \left\langle P_1 S_1 P_2 S_2 \right| J_{\mu}(0) J_{\nu}(\xi) \left| P_1 S_1 P_2 S_2 \right\rangle$

DY-Tensor Polarization

There are 108 structure functions for the hadron tensor of unpolarized protonpolarized deuteron Drell-Yan Process, and the spin asymmetry A_{UQ0} is measured with the tensor polarized deuteron.

$$A_{UQ_0} = \frac{1}{2\langle\sigma\rangle} [\sigma(\bullet, 0) - \frac{\sigma(\bullet, +1) + \sigma(\bullet, -1)}{2}]$$

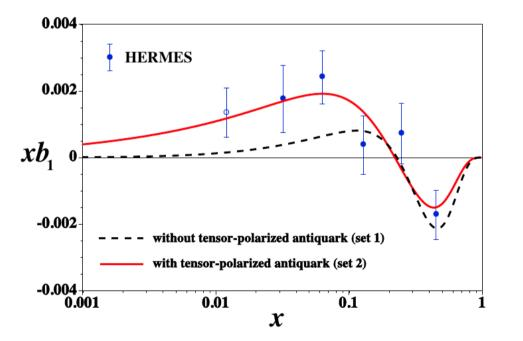
PRD 59 (1999) 094026 PRD 60 (1999) 054018

In Parton Model

$$A_{UQ_0} = \frac{\sum_{i} e_i^2(q_i(x_1)\delta_T \overline{q}_i(x_2) + \overline{q}_i(x_1)\delta_T q_i(x_2))}{2\sum_{i} e_i^2(q_i(x_1)\overline{q}_i(x_2) + \overline{q}_i(x_1)q_i(x_2))}$$

Update to Model

The spin asymmetry A_{UQ0} will indicate that existence of tensor –polarized distributions $\delta_T q$ and $\delta_T \overline{q}$, which are only available in D-wave deuteron. In experiment, the tensor –polarized distributions have been confirmed by Hermes measurements for b_1 of electron-deuteron DIS.

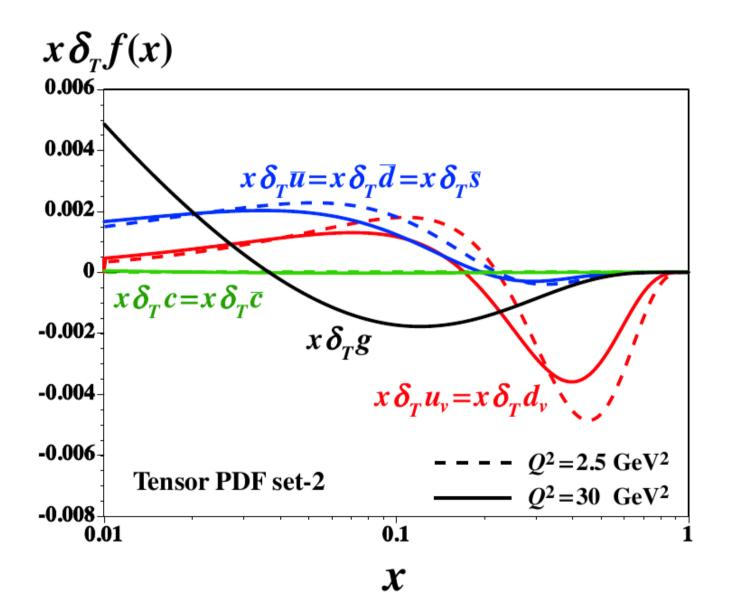


Set-1 results of xb_1 can not explain the Hermes data at small x (x<0.1).

Set-2 results can fit the data well enough.

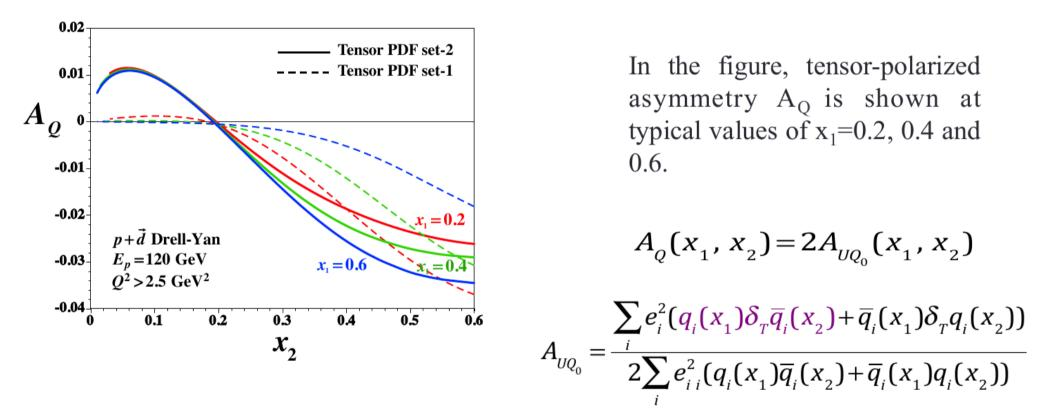
It is better to consider the antiquark tensor-polarized distributions at $Q^2=2.5$ GeV².

Update to Model



symmetry for antiquarks $\delta_T \overline{u} = \delta_T \overline{d} = \delta_T \overline{s} \neq \delta_T \overline{c}$

Update to Model



The values of set-1 and set-2 are both a few percent.

The set-1 results are so different from those of set-2 at small region of x_2 , and this is because that antiquark tensor-polarized distributions are more important when x_2 is small.

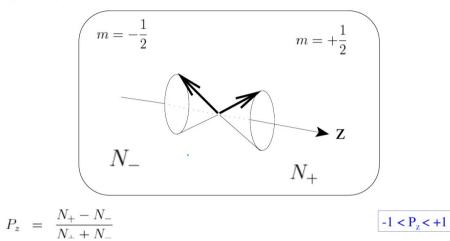
The set-2 results should be more reliable, since the tensor-polarized distributions can also explain the Hermes data well.

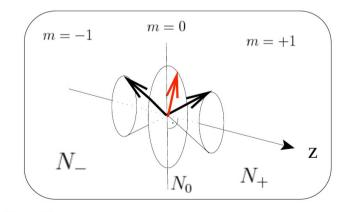
Forward

The new structure function b_1 (DIS) and spin asymmetry A_Q (Drell-Yan) of deuteron reflect the tensor-polarized distributions, which have a close relationship with the orbital angular momentum in spin-1 hadrons. In this talk, we give the theoretical estimate of the spin asymmetry A_Q , and it is of the order of a few percent. In the future, those quantities could be measured by Jlab (b_1) and Fermilab (A_Q), which may reveal the puzzle of deuteron.

Tensor Polarization

Spin-1/2 system in B-field leads to 2 sublevels due to Zeeman interaction





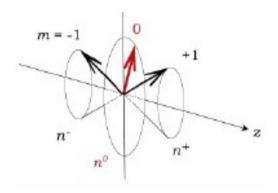
$$P_{z} = \frac{N_{+} - N_{-}}{N_{+} + N_{-}}$$

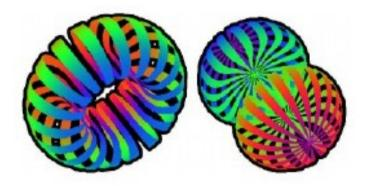
$$P_{zz} = \frac{(N_{+} - N_{0}) - (N_{0} - N_{-})}{N_{+} + N_{0} + N_{-}} = \frac{(N_{+} + N_{-}) - 2N_{0}}{N_{+} + N_{0} + N_{-}}$$

For Spin-1 Target

- Three magnetic sublevels
- Two transitions $+1 \rightarrow 0$ and $0 \rightarrow -1$
- Deuteron electric dipole moment eQ
- Interaction with electric field gradient

Novel Targets for Novel Physics



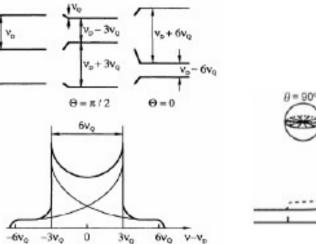


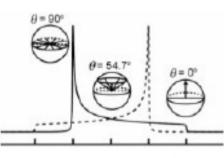
Densities of the deuteron in its two spin projections $I_z = 0$ and $I_z = 1$

$$P = \frac{n_{+} - n_{-}}{n_{+} + n_{-} + n_{0}} \quad (-1 < P_{z} < 1)$$

$$P_{zz} = \frac{n_+ - 2n_0 + n_-}{n_+ + n_- + n_0} \quad (-2 < P_{zz} < 1)$$

- Using Spin-1 (ND₃) Target
- Three Magnetic substates (+1,0,-1)
- Two Transitions $(+1 \rightarrow 0)$ and $(0 \rightarrow -1)$
- Deuterons electric quadrupole moment ϵQ
- Interacts with electric field gradients within lattice



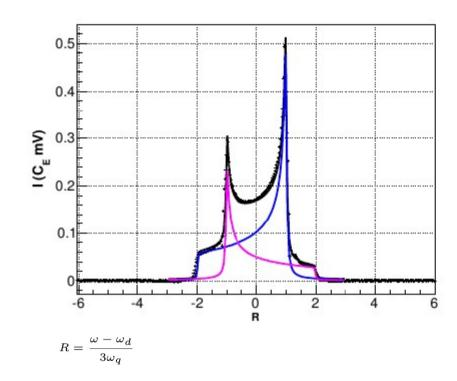


Options of Enhancement

- Increase the B-Field (Longitudinally Polarized)
- Decrease Temperature
- Manipulate using AFP
- RF CW-NMR Manipulation

Natural Equilibrium Polarization

C



 $P_n = \frac{2\hbar}{g^2 \mu_N^2 \pi N} \int_{-\infty}^{\infty} \frac{3\omega_Q \omega_D}{3R\omega_Q + \omega_D} \chi''(R) dR$

 $=\frac{1}{C_E}\int_{-\infty}^{\infty}I_+(R)+I_-(R)dR,$

$$5^{-0.8}$$

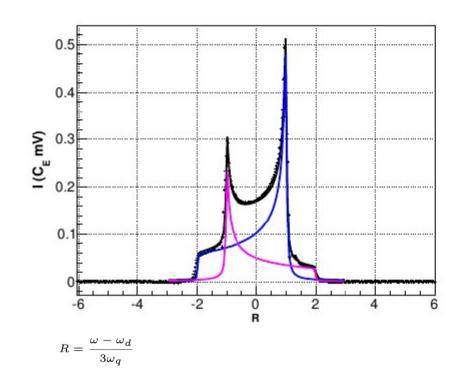
 $0.8^{-0.6}$
 $0.4^{-0.2}$
 0.2^{-1}
 $0.5^{-0.5}$
 0.5^{-1}
 P_0

$$Q_n = 2 - \sqrt{4 - 3P_n^2}$$

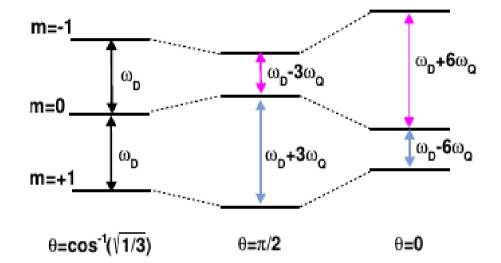
- Under Boltzmann equilibrium the relationship between vector and tensor polarization always exists
- Under this same condition the Height of each peak maintains a relationship to each other that contains all polarization information
- The ratio of the peak intensities can be used to calculate relative population in each magnetic sub-level

 $Q_n = (I_+ - I_-)/C_E$

Natural Equilibrium Polarization



01



$$Q_n = 2 - \epsilon$$

• Under Boltzmann equilibrium t

$$P_n = \frac{2n}{g^2 \mu_N^2 \pi N} \int_{-\infty}^{\infty} \frac{3\omega_Q \omega_D}{3R\omega_Q + \omega_D} \chi''(R) dR$$
$$= \frac{1}{C_E} \int_{-\infty}^{\infty} I_+(R) + I_-(R) dR,$$

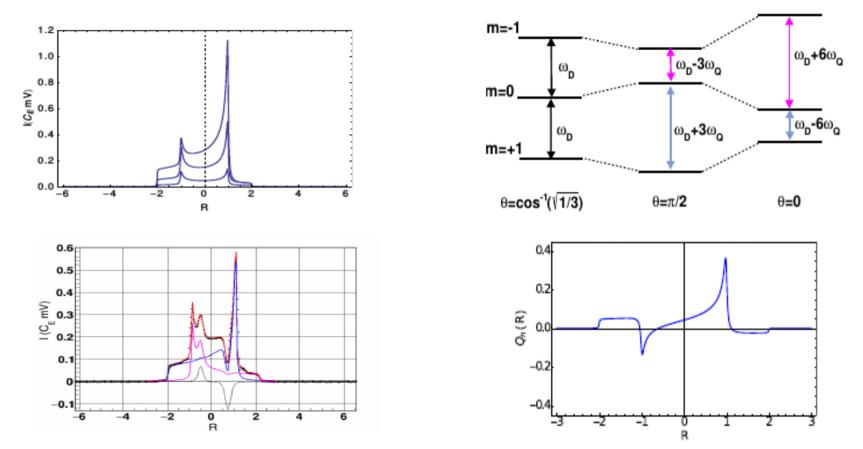
$$Q_n = (I_+ - I_-)/C_E = (a_+ - a_0) - (a_0 - a_-)$$

 Under Boltzmann equilibrium the relationship between vector and tensor polarization always exists

 $-3P_{n}^{2}$

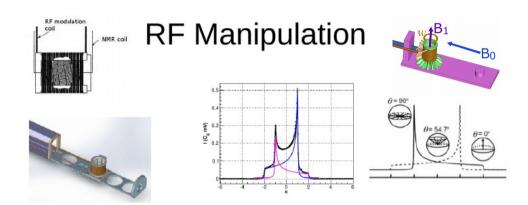
- Under this same condition the Height of each peak maintains a relationship to each other that contains all polarization information
- The ratio of the peak intensities can be used to calculate relative population in each magnetic sub-level

Selective Semi-saturation



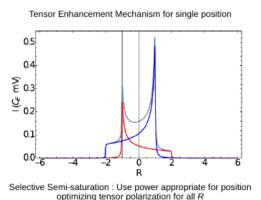
- Selective RF manipulation of the CW-NMR line
- Enhanced by mitigating the amplitudes below zero
- Can be implemented in parallel to DNP

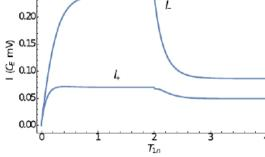
Novel Targets for Novel Physics



- RF irradiation at the Larmor frequency induces transitions between m=0 and other energy levels
- RF induced transitions at a single θ has a resulting effect on two positions in the line *R* and *-R* through conservation of energy
- This can be implemented to shrink one transition lines area and enhancing the other resulting in tensor polarization manipulation

0.25

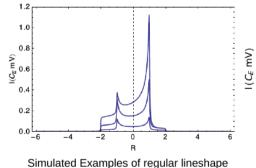




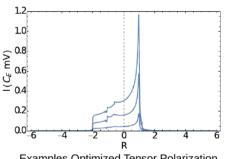
For peak Semi-saturation significant enhancement occurs by reduction of negative tensor polarization at *R* as well as adding to positive tensor polarization at *-R*

- Study Optimization Analytically
- · Develop Simulated Lineshape under RF
 - Empirical info from RF-power profile and Spectral diffusion
 - Rate Eq for overlap ratio
 - Generate theoretical lineshape manipulated by RF
- Develop fitting procedure for measurement
 - Unique constraints for overlapping regions are provided by MC
 - Fit semi-saturated (optimized d-Ammonia)
 - Test measurements with specialized NMR and scattering experiments
- Further Optimized Enhancement
 - Slow Perpendicular Rotation with semi-saturating RF
 - Heavily Reliant on MC for measurements
 - Tested with d-but. but not yet for ammonia

Novel Tensor Enhanced Target

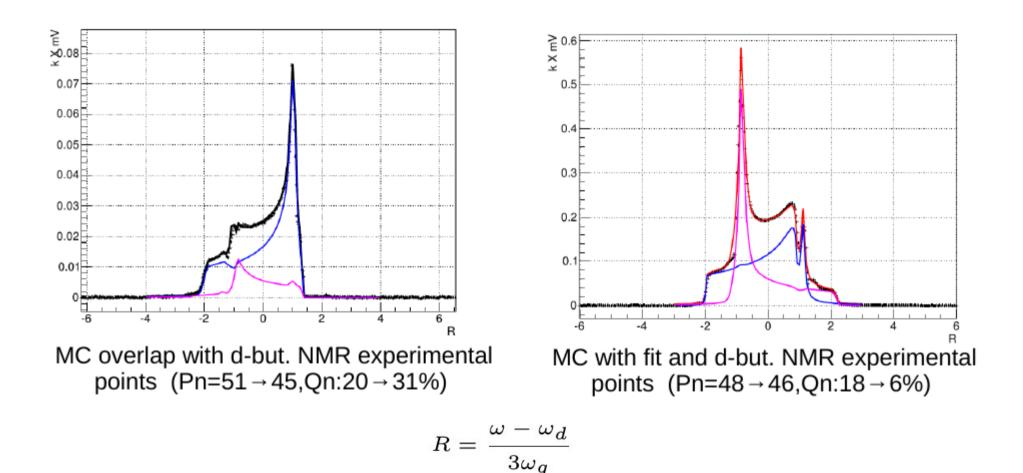


(13,42,78%)



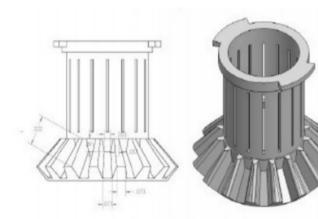
Examples Optimized Tensor Polarization Examples $(1.3 \rightarrow 5.4, 13.6 \rightarrow 23.8, 52 \rightarrow 58\%)$

Selective Semi-saturation (or just hole burning)



DK Eur.Phys.J. A53 (2017) no.7, 155 arXiv:1707.07065

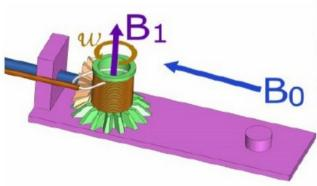
What Things Look Like







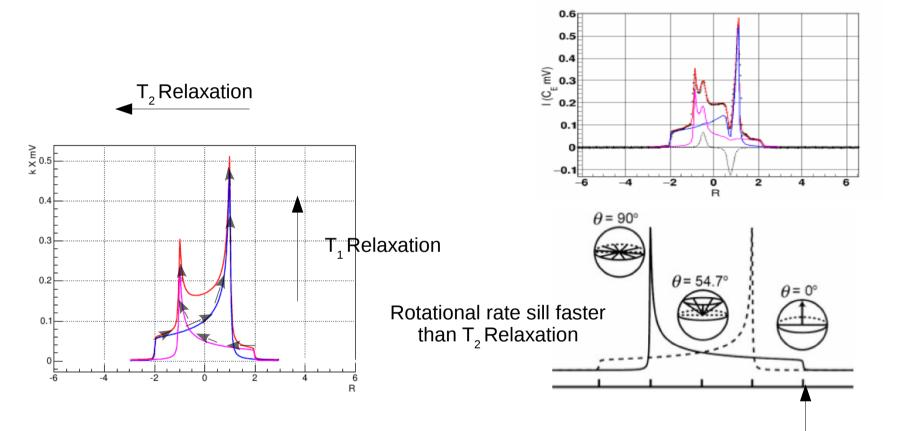
- Kel-F (C₂ClF₃)_n cup and driving gear
- Motor outside cryostat
- · NMR coil around cup
- · Already used with several designs at UVA
- 1 Hz achieved with no problem
- Fixed beam spot







Rotating Target Concept



• Selective saturation/pumping while rotating

SSS with slow rotation

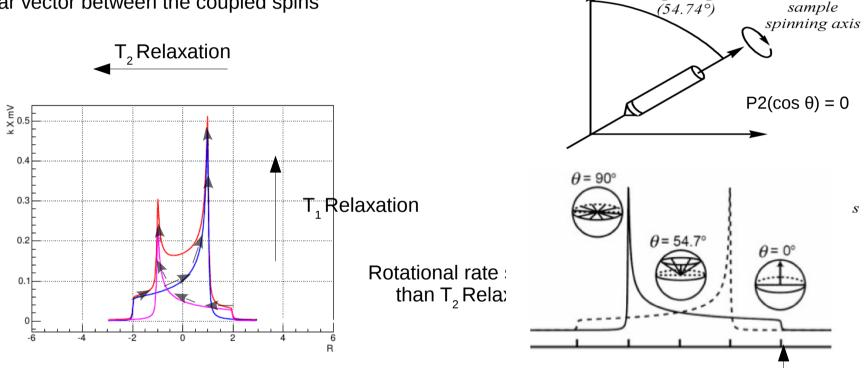
- Saturated domain moves with rotation
- Can enhance Q or go -Q

$$Q_n = (I_+ - I_-)/C_E$$

= $(a_+ - a_0) - (a_0 - a_-)$

Rotating Target Concept

For dipolar couplings, the principal axis corresponds to the internuclear vector between the coupled spins



А

external magnetic field

 B_0

magic angle

• Selective saturation/pumping while rotating

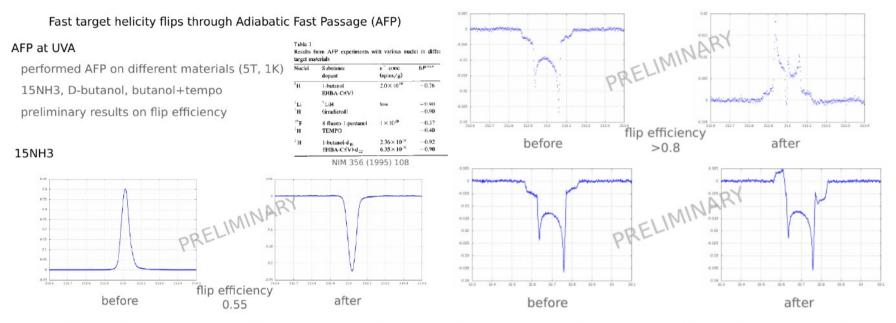
SSS with slow rotation

- Saturated domain moves with rotation
- Can enhance Q or go -Q

$$Q_n = (I_+ - I_-)/C_E$$

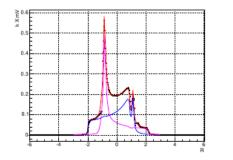
= $(a_+ - a_0) - (a_0 - a_-)$

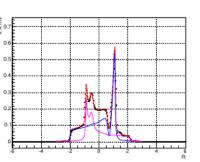
RF-Manipulated Signals

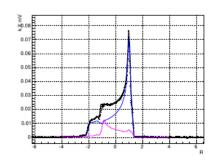


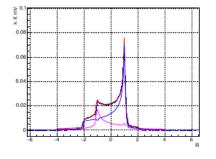
AFP produces rotation of the macroscopic magnetization vector by sweeping through resonance in a short time compared to the relaxation time

- Set record for Tensor Polarization for Deuteron (d-b only) Q>31% @1K 5T
- Set record for AFP flip with Proton e>50% @ 1K 5T









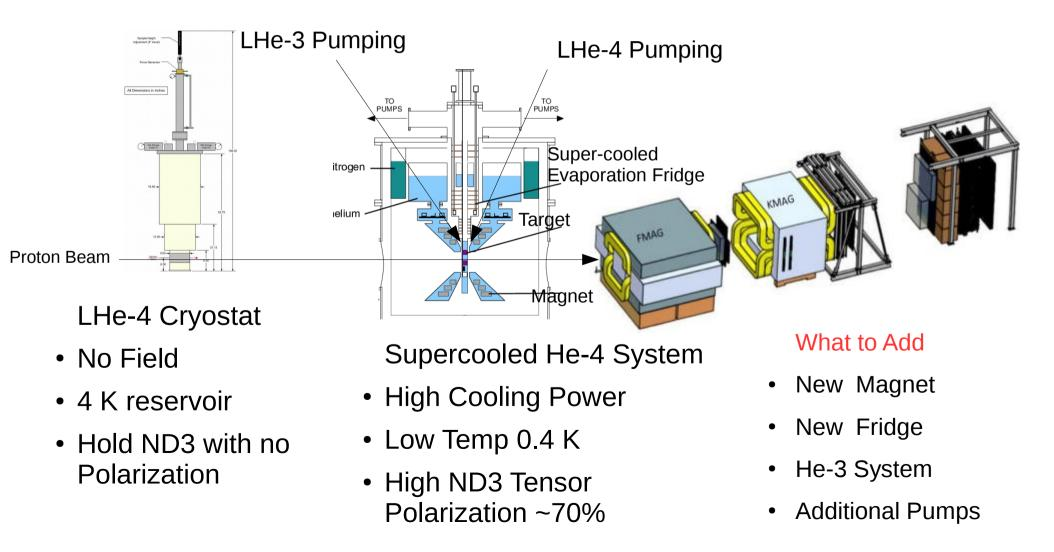
Achieved So Far

- Before recent research (1984): ~20%
- Recent studies SSS: (2014-2015): ~30%
- AFP with SSS (2016): ~34%
- Rotation with SSS: ~39%

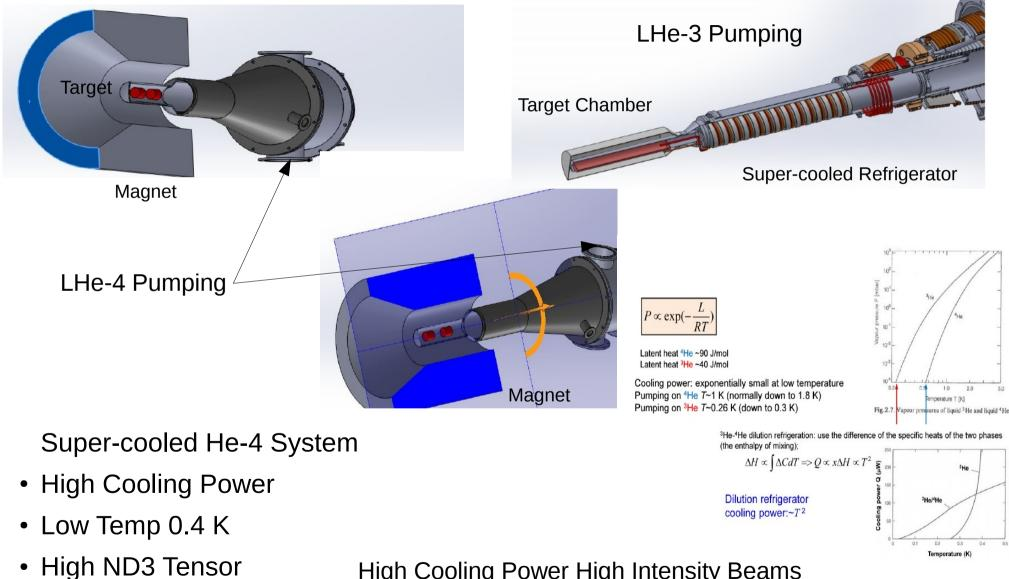
DK Eur. Phys. J. A (2017) 53: 155 DK PoS, PSTP2015:014 (2016) DK J.Phys.Conf.Ser., **543**(1):012015 (2014) DK Int.J.Mod.Phys.Conf.Ser., **40**(1):1660105 (2016)

A Possible Fermilab Setup

Split Pair



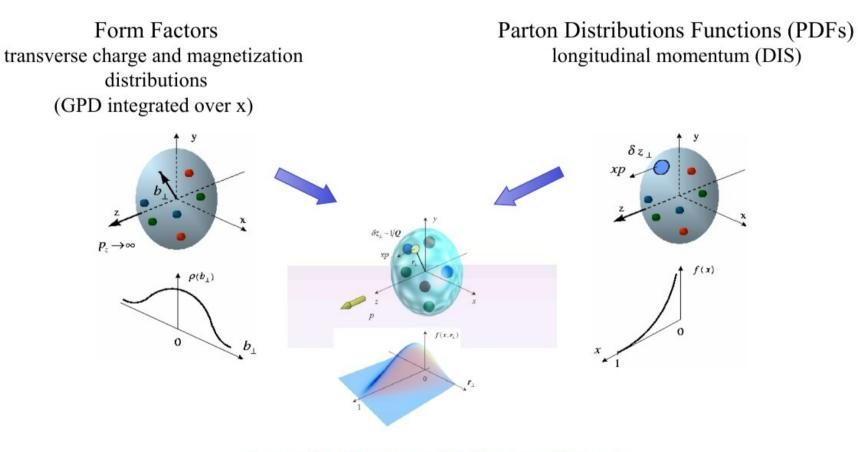
A Possible Fermilab Setup



Polarization ~70%

High Cooling Power High Intensity Beams

3D Structure of Nucleon




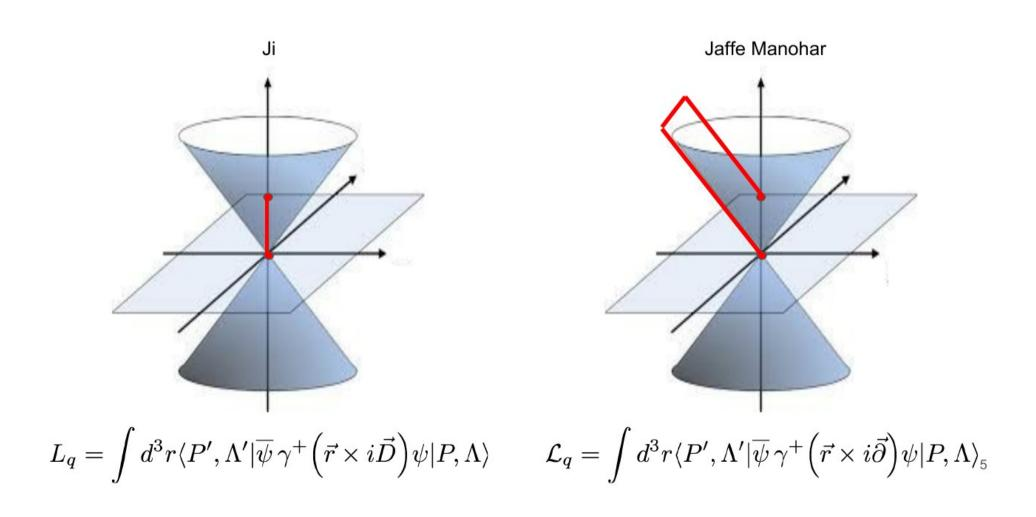
Generalized Parton Distributions (GPDs)

Transverse spatial distribution of quarks with longitudinal momentum fraction x

GPDs "unify" form factors and parton distributions

Shifting Gears





How do we describe the orbital angular momentum of the partons?



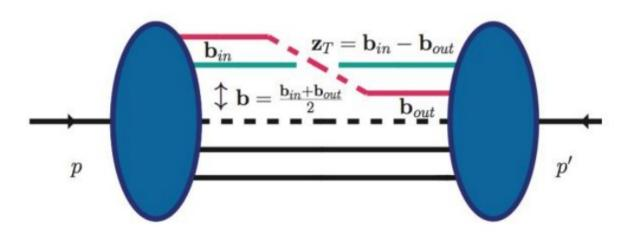
$$\vec{L} = \vec{r} \times \vec{p}$$

Classically

 $L_z^q = -\left(k_T \times b_T\right)_z^q$ Partonic

b_T Relative average transverse position from the center of momentum of the system

 k_T Relative average transverse momentum



How do we describe the orbital angular momentum of the partons?

Ĺ



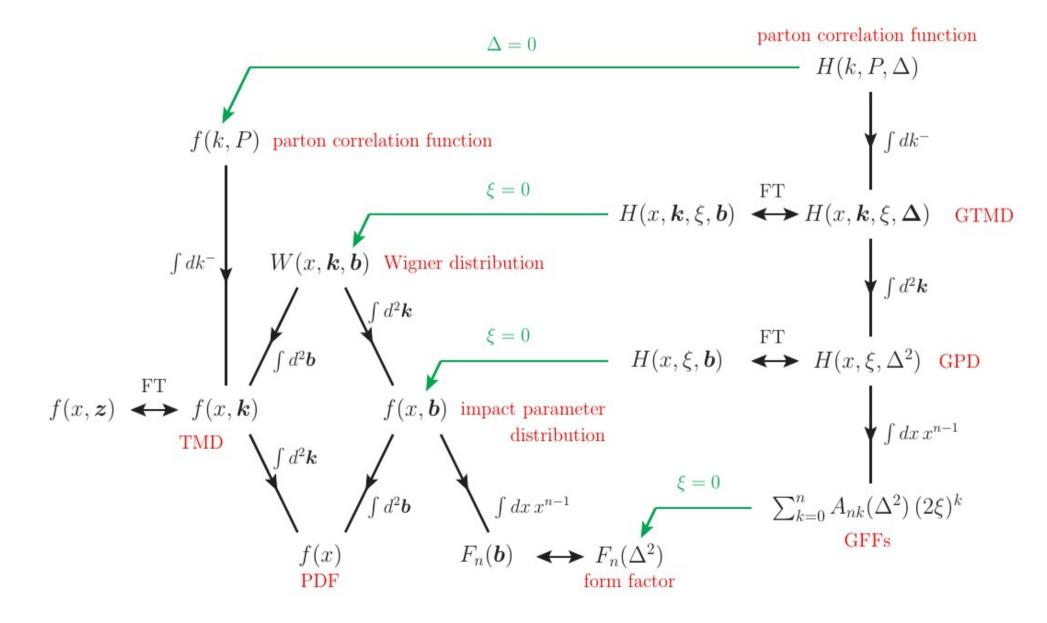
$$= \vec{r} \times \vec{p} \qquad L_z^q = -\left(k_T \times b_T\right)_z^q$$
Classically Partonic
$$b_T \qquad \begin{array}{c} \text{Relative average transverse} \\ \text{position from the center of} \\ \text{momentum of the system} \end{array}$$

k_T Relative average transverse momentum

$$l_z^q = \int dx d^2 k_T d^2 b_T \left(b_T \times k_T \right)_z^q \rho^{\left[\gamma^+\right]}(b_T, k_T, x)$$

$$l_z^q = -\int dx d^2 k_T \frac{k_T^2}{M^2} F_{1,4}^q$$

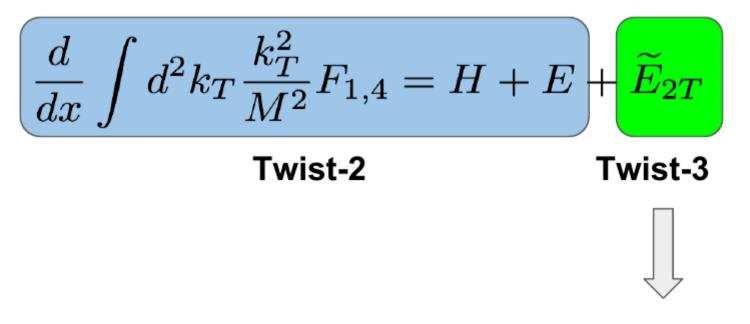
Hierarchy of Hadron SF



GPCF/GTMD/GPD

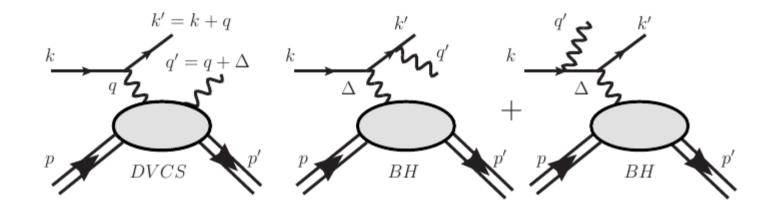
Sum Rules for OAM

No framework yet for GTMD observables



Can we disentangle the Twist-3 GPDs from data?

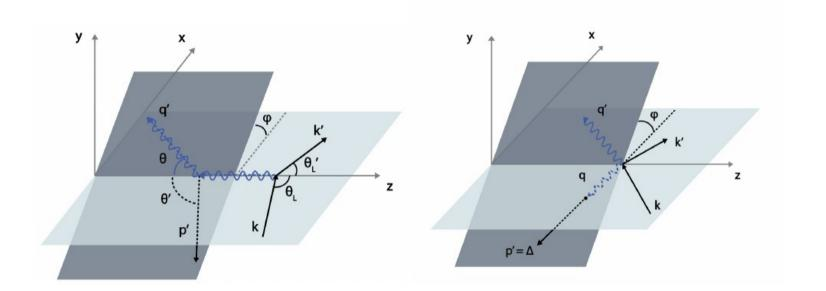
Exclusive Imaging



 $|T|^{2} = |T_{\rm BH} + T_{\rm DVCS}|^{2} = |T_{\rm BH}|^{2} + |T_{\rm DVCS}|^{2} + \mathcal{I} \qquad (\text{DVCS}) \quad \gamma^{*}(q) + p \to \gamma'(q') + p',$ $(\text{BH}) \quad \gamma^{*}(q) + p \to p'$

 $\mathcal{I} = T_{BH}^* T_{DVCS} + T_{DVCS}^* T_{BH}.$

DVCS + BH



 $|T|^{2} = |T_{\rm BH} + T_{\rm DVCS}|^{2} = |T_{\rm BH}|^{2} + |T_{\rm DVCS}|^{2} + \mathcal{I} \qquad (\text{DVCS}) \quad \gamma^{*}(q) + p \to \gamma'(q') + p',$ $(\text{BH}) \quad \gamma^{*}(q) + p \to p'$

 $\mathcal{I} = T_{BH}^* T_{DVCS} + T_{DVCS}^* T_{BH}.$

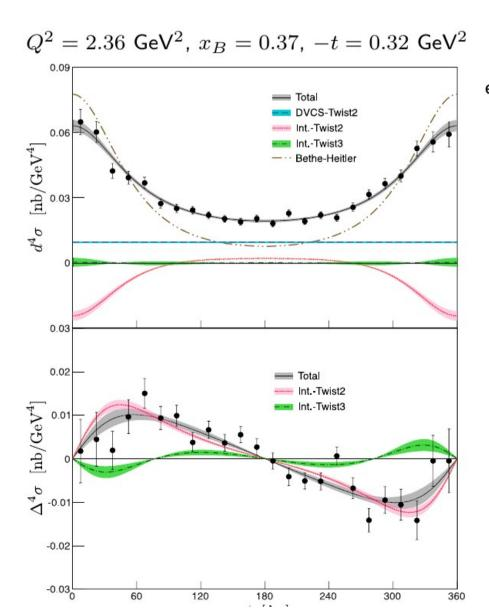
Standard School

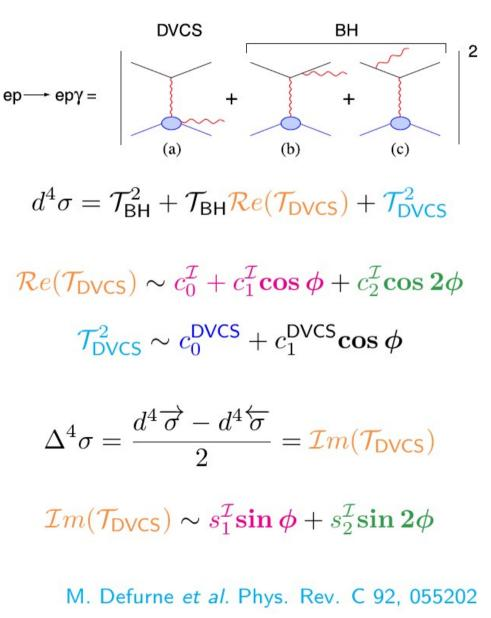
Dieter Müller

$$\begin{split} |\mathcal{T}_{\rm BH}|^2 &= \frac{e^6(1+\epsilon^2)^{-2}}{x_{\rm Bj}^2 y^2 \Delta^2 \mathcal{P}_1(\phi) \mathcal{P}_2(\phi)} \left\{ c_0^{\rm BH} + \sum_{n=1}^2 c_n^{\rm BH} \cos\left(n\phi\right) \right\}, \qquad \begin{array}{l} \text{exactly known}\\ \text{(LO, QED)} \\ |\mathcal{T}_{\rm DVCS}|^2 &= \frac{e^6}{y^2 \mathcal{Q}^2} \left\{ c_0^{\rm DVCS} + \sum_{n=1}^2 \left[c_n^{\rm DVCS} \cos(n\phi) + s_n^{\rm DVCS} \sin(n\phi) \right] \right\}, \qquad \begin{array}{l} \text{harmonics}\\ \text{helicity ampl.} \\ \text{helicity ampl.} \\ \mathcal{I} &= \frac{\pm e^6}{x_{\rm Bj} y^3 \Delta^2 \mathcal{P}_1(\phi) \mathcal{P}_2(\phi)} \left\{ c_0^{\mathcal{I}} + \sum_{n=1}^3 \left[c_n^{\mathcal{I}} \cos(n\phi) + s_n^{\mathcal{I}} \sin(n\phi) \right] \right\}. \qquad \begin{array}{l} \text{harmonics}\\ \text{harmonics}\\ \text{helicity ampl.} \\ \end{array} \end{split}$$

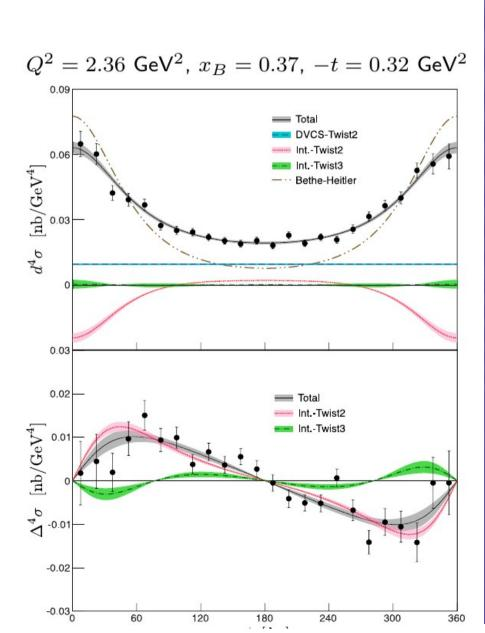
 $\begin{array}{ll} \textit{chiral even GPDs:} & F = \{H, E, \widetilde{H}, \widetilde{E}\} & \& \textit{CFFs:} & \mathcal{F} = \{\mathcal{H}, \mathcal{E}, \widetilde{\mathcal{H}}, \widetilde{\mathcal{E}}\} \\ \textit{chiral odd GPDs:} & F_T = \{H_T, E_T, \widetilde{H}_T, \widetilde{E}_T\} & \mathcal{F}_T = \{\mathcal{H}_T, \mathcal{E}_T, \widetilde{\mathcal{H}}_T, \widetilde{\mathcal{E}}_T\} \end{array}$

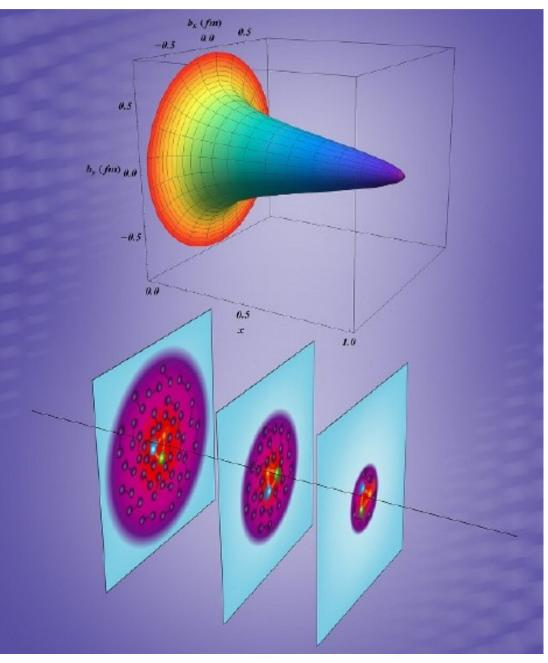
DCVS Cross Section: Azimuthal Analysis



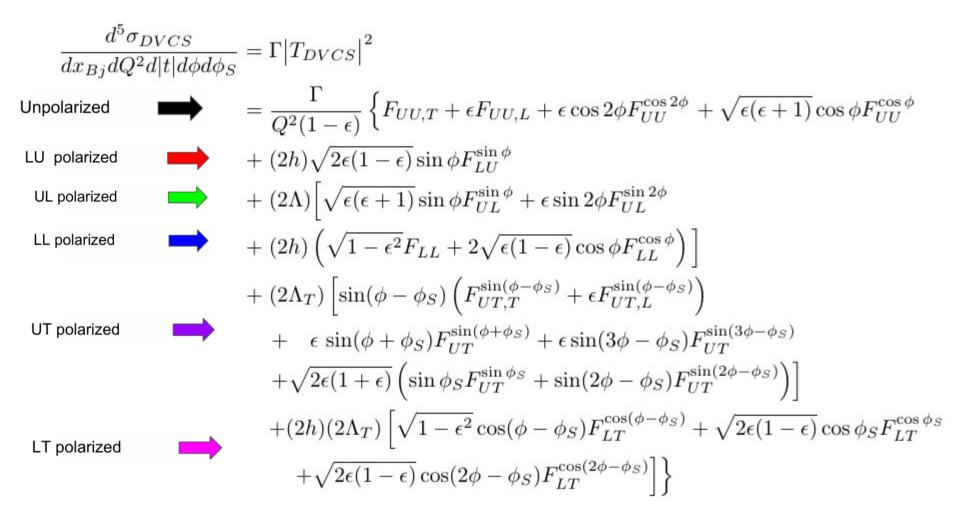


DCVS Cross Section: Azimuthal Analysis

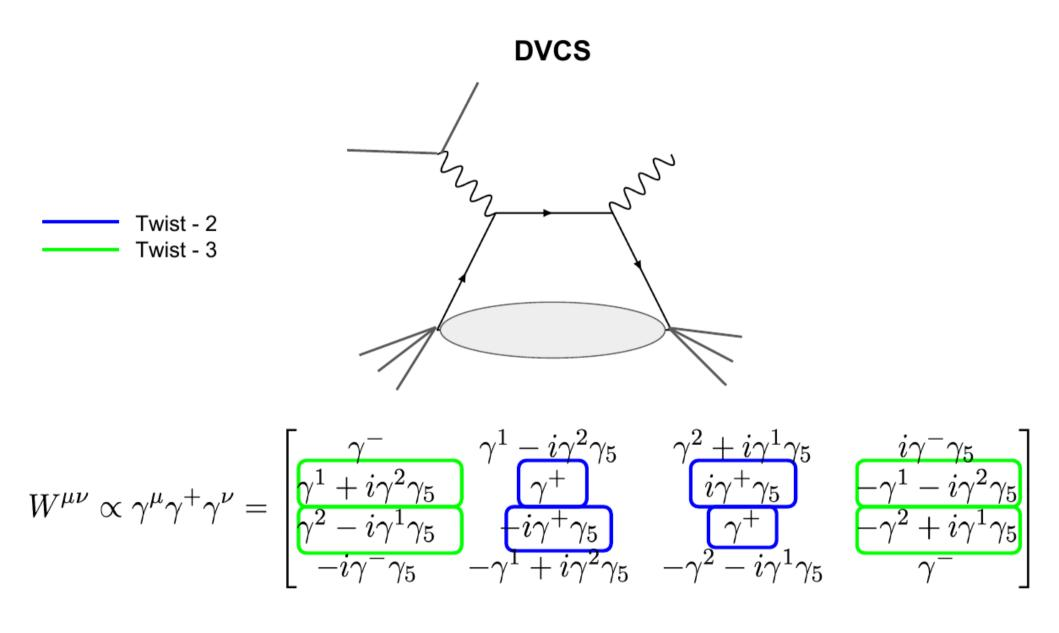




DVCS Cross Section



• Twist 2: $F_{UU,T}$, F_{LL} , $F_{UT,T}^{\sin(\phi-\phi_S)}$, $F_{LT}^{\cos(\phi-\phi_S)}$ • Twist 3: $F_{UU}^{\cos\phi}$, $F_{UL}^{\sin\phi}$, $F_{LU}^{\sin\phi}$, $F_{LL}^{\cos\phi}$, $F_{UT}^{\sin(\phi-\phi_S)}$, $F_{UT}^{\cos(\phi-\phi_S)}$, $F_{LT}^{\cos(\phi-\phi_S)}$, $F_{LT}^{\cos(\phi-\phi_S)}$ • Twist 4: $F_{UU,L}$, $F_{UT,L}^{\sin(\phi-\phi_S)}$



Twist-2 Observables

$$\begin{split} F_{UU,T} &= 4 \Big[(1 - \xi^2) \left(\mid \mathcal{H} \mid^2 + \mid \tilde{\mathcal{H}} \mid^2 \right) + \frac{t_o - t}{2M^2} \left(\mid \mathcal{E} \mid^2 + \xi^2 \mid \tilde{\mathcal{E}} \mid^2 \right) - \frac{2\xi^2}{1 - \xi^2} \operatorname{\Ree} \left(\mathcal{H}\mathcal{E} + \tilde{\mathcal{H}}\widetilde{\mathcal{E}} \right) \Big] \\ F_{LL} &= 2 \left[2(1 - \xi^2) \mid \mathcal{H}\widetilde{\mathcal{H}} \mid + 4\xi \frac{t_o - t}{2M^2} \mid \mathcal{E}\widetilde{\mathcal{E}} \mid + \frac{2\xi^2}{1 - \xi^2} \operatorname{\Ree} \left(\mathcal{H}\widetilde{\mathcal{E}} + \tilde{\mathcal{H}}\widetilde{\mathcal{E}} \right) \Big] \\ F_{UT,T}^{\sin(\phi - \phi_S)} &= -\frac{\sqrt{t_0 - t}}{2M} \left[\operatorname{\Ree} \left(\widetilde{\mathcal{H}} - \frac{\xi^2}{1 - \xi^2} \widetilde{\mathcal{E}} \right) \operatorname{\Imm}\mathcal{E} - \xi \operatorname{\Ree} \left(\mathcal{H} - \frac{\xi^2}{1 - \xi^2} \mathcal{E} \right) \operatorname{\Imm}\widetilde{\mathcal{E}} \\ &- \operatorname{\Imm} \left(\widetilde{\mathcal{H}} - \frac{\xi^2}{1 - \xi^2} \widetilde{\mathcal{E}} \right) \operatorname{\Ree}\mathcal{E} + \xi \operatorname{\Imm} \left(\mathcal{H} - \frac{\xi^2}{1 - \xi^2} \mathcal{E} \right) \operatorname{\Ree}\widetilde{\mathcal{E}} \right] \end{split}$$

Twist-3 Observables

$$\begin{split} F_{UU}^{\cos\phi} &= -2\left(1-\xi^2\right) \Re e\left[\left(2\widetilde{\mathcal{H}}_{2T} + \mathcal{E}_{2T} + 2\widetilde{\mathcal{H}}_{2T}' + \mathcal{E}_{2T}'\right) \left(\mathcal{H} - \frac{\xi^2}{1-\xi^2}\mathcal{E}\right) \right. \\ &\left. - 2\xi \left[\left(\widetilde{\mathcal{E}}_{2T} + \widetilde{\mathcal{E}}_{2T}'\right) \left| \left(\widetilde{\mathcal{H}} - \frac{\xi^2}{1-\xi^2}\widetilde{\mathcal{E}}\right) + \frac{t_0 - t}{16M^2} \left(\widetilde{\mathcal{H}}_{2T} + \widetilde{\mathcal{H}}_{2T}'\right) \right| \left(\mathcal{E} + \xi\widetilde{\mathcal{E}}\right) \right. \\ &\left. + \left[\left(\mathcal{H}_{2T} + \mathcal{H}_{2T}'\right) + \frac{t_0 - t}{4M^2} \left(\widetilde{\mathcal{H}}_{2T} + \widetilde{\mathcal{H}}_{2T}'\right) + \frac{\xi}{1-\xi^2} \left(\widetilde{\mathcal{E}}_{2T} + \widetilde{\mathcal{E}}_{2T}'\right) \right. \\ &\left. - \frac{\xi^2}{1-\xi^2} \left(\mathcal{E}_{2T} + \mathcal{E}_{2T}'\right)\right) \left(\mathcal{E} - \xi\widetilde{\mathcal{E}}\right) \right] \end{split}$$
 What are these linear combinations of GPDs?

$$\begin{split} F_{LU}^{\sin\phi} &= -2\left(1-\xi^2\right)\Im\operatorname{m}\left[\left(2\widetilde{\mathcal{H}}_{2T}+\mathcal{E}_{2T}+2\widetilde{\mathcal{H}}_{2T}'+\mathcal{E}_{2T}'\right)\left(\mathcal{H}-\frac{\xi^2}{1-\xi^2}\mathcal{E}\right)\right.\\ &\quad -2\xi\left(\widetilde{\mathcal{E}}_{2T}+\widetilde{\mathcal{E}}_{2T}'\right)\left(\widetilde{\mathcal{H}}-\frac{\xi^2}{1-\xi^2}\widetilde{\mathcal{E}}\right)+\frac{t_0-t}{16M^2}\left(\widetilde{\mathcal{H}}_{2T}+\widetilde{\mathcal{H}}_{2T}'\right)\left(\mathcal{E}+\xi\widetilde{\mathcal{E}}\right)\right.\\ &\quad +\left[\left(\mathcal{H}_{2T}+\mathcal{H}_{2T}'+\frac{t_0-t}{4M^2}\left(\widetilde{\mathcal{H}}_{2T}+\widetilde{\mathcal{H}}_{2T}'\right)+\frac{\xi}{1-\xi^2}\left(\widetilde{\mathcal{E}}_{2T}+\widetilde{\mathcal{E}}_{2T}'\right)\right] &\quad \text{Get access to 8 Form Factors}\\ &\quad -\frac{\xi^2}{1-\xi^2}\left(\mathcal{E}_{2T}+\mathcal{E}_{2T}'\right)\right)\left(\mathcal{E}-\xi\widetilde{\mathcal{E}}\right)\right] \end{split}$$

-0

Observables

				GPD	Twist	$P_q P_p$	TMD
GPD	Twist	$P_q P_p$	TMD	~ ~			
$\mathbf{H} + \frac{\xi^2}{1-\xi}E$	2	UU	f_1	$2\widetilde{\mathbf{H}}_{\mathbf{2T}} + \mathbf{E}_{\mathbf{2T}} - \xi \widetilde{E}_{2T}$		UU	f^{\perp}
$\widetilde{\mathbf{H}} + \frac{1-\xi}{\xi^2} \widetilde{E}$	2	LL		$2\widetilde{\mathbf{H}}_{\mathbf{2T}}' + \mathbf{E}_{\mathbf{2T}}' - \xi \widetilde{E}_{2T}'$	3	LL	g_L^\perp
$\mathbf{n} + \frac{1}{1-\xi} \mathbf{E}$	Z		g_1	$\mathbf{H_{2T}} + \frac{\mathbf{t_o} - \mathbf{t}}{4\mathbf{M^2}} \widetilde{\mathbf{H}}_{\mathbf{2T}}$	3	UT	$f_T^{(*)}, f_T^{\perp (*)}$
E	2	UT	$f_{1T}^{\perp(*)}$	$\mathbf{H_{2T}'} + \frac{\mathbf{t_o} - \mathbf{t}}{4\mathbf{M^2}} \mathbf{\widetilde{H}_{2T}'}$	3	LT	g_T',g_T^\perp
$\widetilde{\mathbf{E}}$	2	LT	g_{1T}	~			
				$\widetilde{\mathbf{E}}_{\mathbf{2T}} - \xi E_{2T}$	3	UL	$f_L^{\perp (*)}$
H+E	2	-	-	$\widetilde{\mathbf{E}}_{\mathbf{2T}}' - \xi E_{2T}'$	3	LU	$g^{\perp(*)}$
				$\widetilde{\mathbf{H}}_{\mathbf{2T}}$	3	UT_x	$f_T^{\perp (*)}$
				$\widetilde{\mathbf{H}}_{\mathbf{2T}}'$	3	LT_x	g_T^\perp

Additional Information

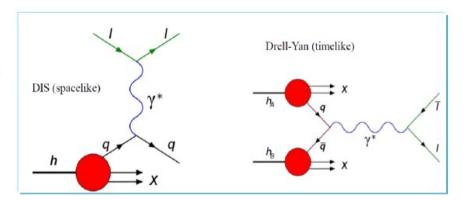
$$\begin{aligned} \mathsf{OAM} \quad & \left\{ \frac{1}{\sqrt{1-\xi^2}} \frac{\Delta_{\pm}}{P^{\pm}} \left(\tilde{E}_{2T} - \xi E_{2T} \right) e^{i\phi} \right\} = W_{++}^{\gamma^1} + iW_{++}^{\gamma^2} - W_{--}^{\gamma^1} - iW_{--}^{\gamma^2} \\ & \frac{1}{\sqrt{1-\xi^2}} \frac{\Delta_{\pm}}{P^{\pm}} \left(E_{2T} - \xi \tilde{E}_{2T} + 2\tilde{H}_{2T} \right) e^{i\phi} = W_{++}^{\gamma^1} + iW_{++}^{\gamma^2} + W_{--}^{\gamma^1} + iW_{--}^{\gamma^2} \\ & \frac{1}{\sqrt{1-\xi^2}} \frac{\Delta_{\pm}^2}{MP^{\pm}} 2\tilde{H}_{2T} = \left(W_{-+}^{\gamma^1} - iW_{-+}^{\gamma^2} \right) e^{2i\phi} - \left(W_{+-}^{\gamma^1} + iW_{+-}^{\gamma^2} \right) e^{-2i\phi} \\ & \frac{1}{\sqrt{1-\xi^2}} \frac{4M}{P^{\pm}} \left(\tilde{E}_{2T} - \xi E_{2T} - (1-\xi^2) H_{2T} - \frac{\Delta_{\pm}^2}{4M^2} \tilde{H}_{2T} \right) = W_{+-}^{\gamma^1} - iW_{+-}^{\gamma^2} - W_{-+}^{\gamma^1} - iW_{-+}^{\gamma^2} \end{aligned}$$

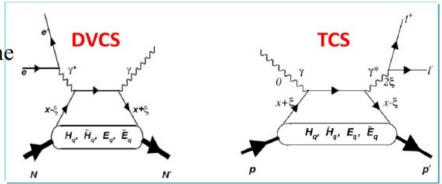
Additional Information

$$\begin{split} \frac{1}{\sqrt{1-\xi^2}} \frac{\Delta_{\perp}}{P^+} \Big(\tilde{E}_{2T}' - \xi E_{2T}' \Big) e^{i\phi} &= W_{++}^{\gamma^1 \gamma_5} + i W_{++}^{\gamma^2 \gamma_5} - W_{--}^{\gamma^1 \gamma_5} - i W_{--}^{\gamma^2 \gamma_5} \\ \\ \text{Spin-Orbit} & \left(\frac{1}{\sqrt{1-\xi^2}} \frac{\Delta_{\perp}}{P^+} \Big(E_{2T}' - \xi \tilde{E}_{2T}' + 2 \tilde{H}_{2T}' \Big) e^{i\phi} \right) = W_{++}^{\gamma^1 \gamma_5} + i W_{++}^{\gamma^2 \gamma_5} + i W_{--}^{\gamma^2 \gamma_5} \\ \\ & - \frac{1}{\sqrt{1-\xi^2}} \frac{\Delta_{\perp}^2}{MP^+} 2 \tilde{H}_{2T}' = \Big(W_{+-}^{\gamma^1 \gamma_5} + i W_{+-}^{\gamma^2 \gamma_5} \Big) e^{-2i\phi} + \Big(W_{-+}^{\gamma^1 \gamma_5} - i W_{-+}^{\gamma^2 \gamma_5} \Big) e^{2i\phi} \\ \\ & \frac{1}{\sqrt{1-\xi^2}} \frac{4M}{P^+} \Big(\tilde{E}_{2T}' - \xi E_{2T}' + (1-\xi^2) H_{2T}' + \frac{\Delta_T^2}{4M^2} \tilde{H}_{2T}' \Big) = W_{+-}^{\gamma^1 \gamma_5} - i W_{+-}^{\gamma^2 \gamma_5} + W_{-+}^{\gamma^1 \gamma_5} + i W_{-+}^{\gamma^2 \gamma_5} \end{split}$$

Timelike-Spacelike

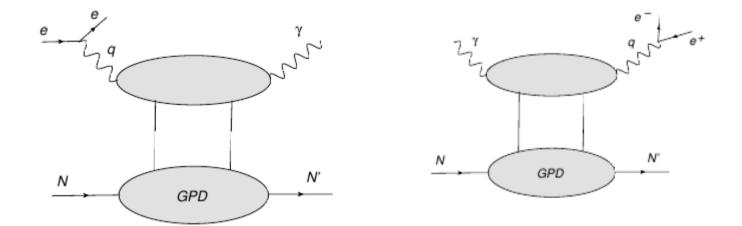
- Spacelike DIS and timelike Drell-Yan processes both factorize into partonic cross section and a Parton Distribution Function (PDF)
 - Measurement of both demonstrated the universality of PDFs
- In Deeply Virtual Compton Scattering (DVCS) there is a similar factorization at the amplitude level into a perturbative coefficient function and a Generalized Parton Distribution (GPD)



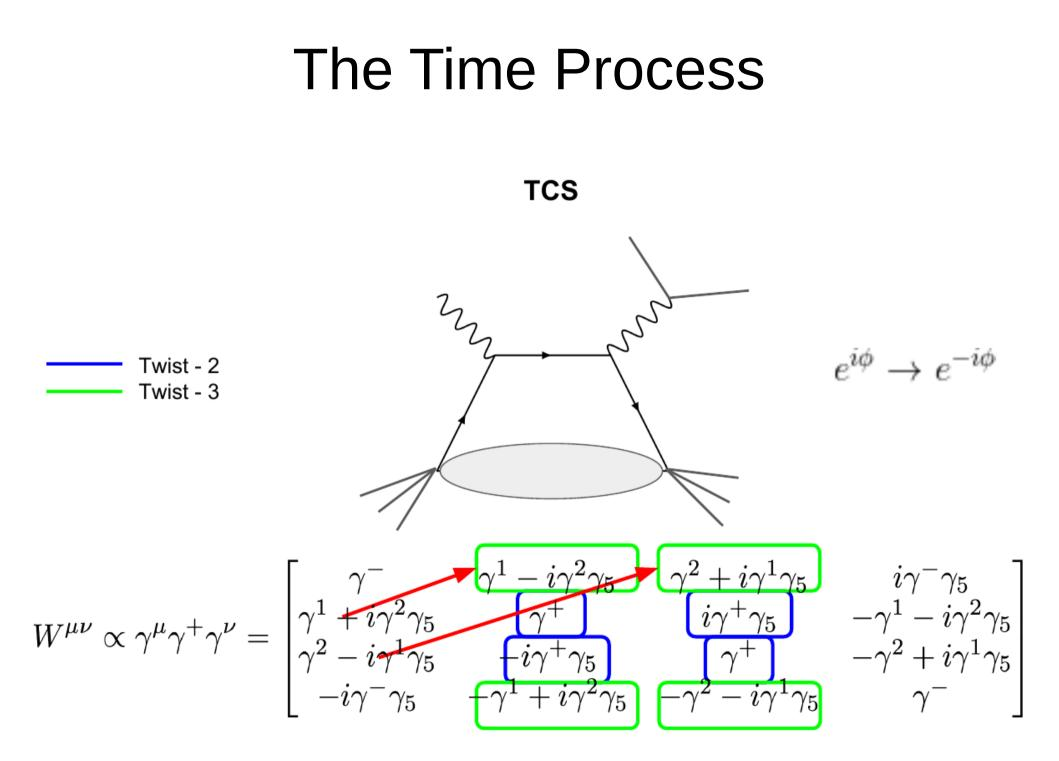


In TCS the real part of the scattering amplitude can be accessed through the azimuthal angular asymmetry of lepton pair (unpolarized beam and target) or through the spin asymmetries (polarized beam and/or polarized target).

Timelike Compton Scattering



 $\gamma(q)N(p) \to \gamma^*(q')N(p') \to l^-(k)l^+(k')N(p')$



Combining Information

$$F_{UU}^{\cos\phi} = -2 (1 - \xi^{2}) \Re \left[\left(2\widetilde{\mathcal{H}}_{2T} + \mathcal{E}_{2T} - 2\widetilde{\mathcal{H}}'_{2T} - \mathcal{E}'_{2T} \right) \left(\mathcal{H} - \frac{\xi^{2}}{1 - \xi^{2}} \mathcal{E} \right) \right]$$

$$= \frac{1}{2\xi} \left(\widetilde{\mathcal{E}}_{2T} - \widetilde{\mathcal{E}}'_{2T} \right) \left(\widetilde{\mathcal{H}} - \frac{\xi^{2}}{1 - \xi^{2}} \widetilde{\mathcal{E}} \right) + \frac{t_{0} - t}{16M^{2}} \left(\widetilde{\mathcal{H}}_{2T} - \widetilde{\mathcal{H}}'_{2T} \right) \left(\mathcal{E} + \xi \widetilde{\mathcal{E}} \right) \right]$$

$$+ \left(\mathcal{H}_{2T} - \mathcal{H}'_{2T} + \frac{t_{0} - t}{4M^{2}} \left(\widetilde{\mathcal{H}}_{2T} - \widetilde{\mathcal{H}}'_{2T} \right) + \frac{\xi}{1 - \xi^{2}} \left(\widetilde{\mathcal{E}}_{2T} - \widetilde{\mathcal{E}}'_{2T} \right) \right) \right) \left(\mathcal{E} - \xi \widetilde{\mathcal{E}} \right) \right]$$

$$- \frac{\xi^{2}}{1 - \xi^{2}} \left(\mathcal{E}_{2T} - \mathcal{E}'_{2T} \right) \left(\mathcal{E} - \xi \widetilde{\mathcal{E}} \right) \right]$$

$$= -2\xi \left(\widetilde{\mathcal{E}}_{2T} + \widetilde{\mathcal{E}}'_{2T} \right) \left(\widetilde{\mathcal{H}} - \frac{\xi^{2}}{1 - \xi^{2}} \widetilde{\mathcal{E}} \right) + \frac{t_{0} - t}{16M^{2}} \left(\widetilde{\mathcal{H}}_{2T} + \widetilde{\mathcal{H}}'_{2T} \right) \left(\mathcal{E} + \xi \widetilde{\mathcal{E}} \right) \right)$$

$$= \left(2\xi \left(\widetilde{\mathcal{E}}_{2T} + \widetilde{\mathcal{E}}'_{2T} \right) \left(\widetilde{\mathcal{H}} - \frac{\xi^{2}}{1 - \xi^{2}} \widetilde{\mathcal{E}} \right) + \frac{t_{0} - t}{16M^{2}} \left(\widetilde{\mathcal{H}}_{2T} + \widetilde{\mathcal{H}}'_{2T} \right) \left(\mathcal{E} + \xi \widetilde{\mathcal{E}} \right) \right) \right)$$

$$= \left(\mathcal{H}_{2T} + \mathcal{H}'_{2T} + \frac{t_{0} - t}{4M^{2}} \left(\widetilde{\mathcal{H}}_{2T} + \widetilde{\mathcal{H}}'_{2T} \right) + \frac{\xi}{1 - \xi^{2}} \left(\widetilde{\mathcal{E}}_{2T} + \widetilde{\mathcal{E}}'_{2T} \right) \right) \left(\mathcal{E} - \xi \widetilde{\mathcal{E}} \right) \right]$$

TCS

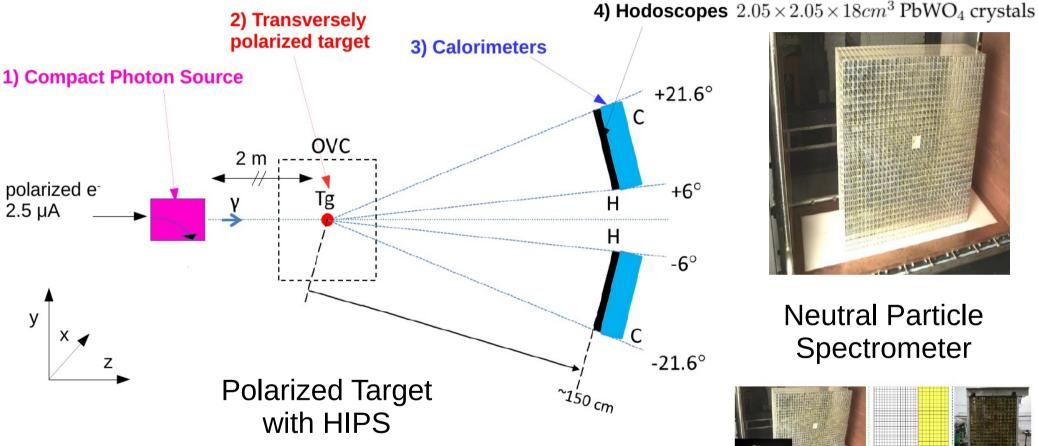
TCS with HIPS

• Jlab PAC-46: TCS off TPP \rightarrow E12-18-005

M. Boer, V. Tadevosyan, DK

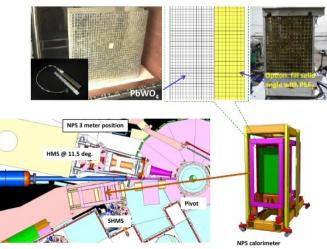
- HIPS/CPS: arxiv:1704.00816.pdf B. Wojtsekhowski, D. Day, DK
- NPS: arxiv:1704.00816.pdf, J. Phys. C.S.587012048, arXiv:0609201 T. Horn, R. Ent, NPS Collaboration
- Target/CPS: NIM In Progress DK

Jlab Experimental Setup



Side view of the TCS experimental setup. Shown are photon beam (γ), transversely polarized target (Tg) in the scattering chamber (OVC), and pairs of hodoscope (H) and calorimeter (C) counters for detection of the recoil proton and the lepton pair.

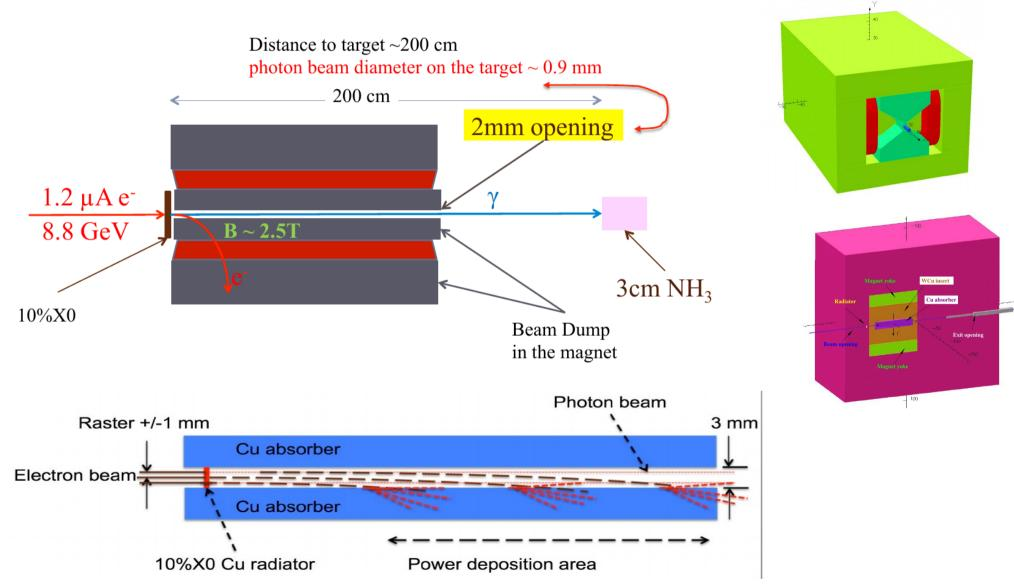
Neutral Particle Spectrometer



Compact Photon Source

Magnet design

B. Wojtsekhowski, D. Day, DK



High Intensity Photon Targets

Depolarization due to radiation damage

- Photons at the several GeV scale can easily brake up NH3

- Especially with high energy (IPs) we get significant production of NH2, Atomic H, Atomic N, and recombination to hydrazine and others

- This radiation damage causes either different polarization mechanisms and/or depleted DNP

- The production of these free radicals is the leading cause of target maintenance and overhead time required to anneal and replace target material

- EGS and Geant indicate we will get some of these processes with a high energy photon but the primary production of centers is still NH2, Atomic H from the IPs created by the photon source

- Secondary scattering of ionizing radiation inside the target using 1011 gamma/sec with RMS~1 mm leads to 20 nA of e+/e- in an area of 4.5 mm²

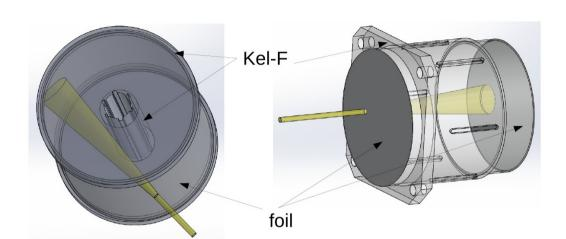
- If this dose can be spread out over the surface of the target (570 mm²) we start to approach the radiation damage seen in CLAS6 type running


Depolarization due to localized beam heating

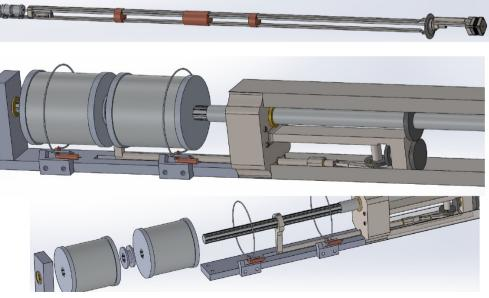
- Local hot-spots caused by interfacial thermal heating can create loss of polarization at the beam location in the target
- Additional heating issue arise from thermal conductivity of the material and the Kapitza resistance
- All of this is easily handled by keeping the beam to target position moving (fix only a couple of seconds)

CPS Polarized Target System

- High Intensity High Cooling
- Fixed Photon Beam
- Fixed NMR Sampling
- Manage Beam Heating
- Radiation Damage



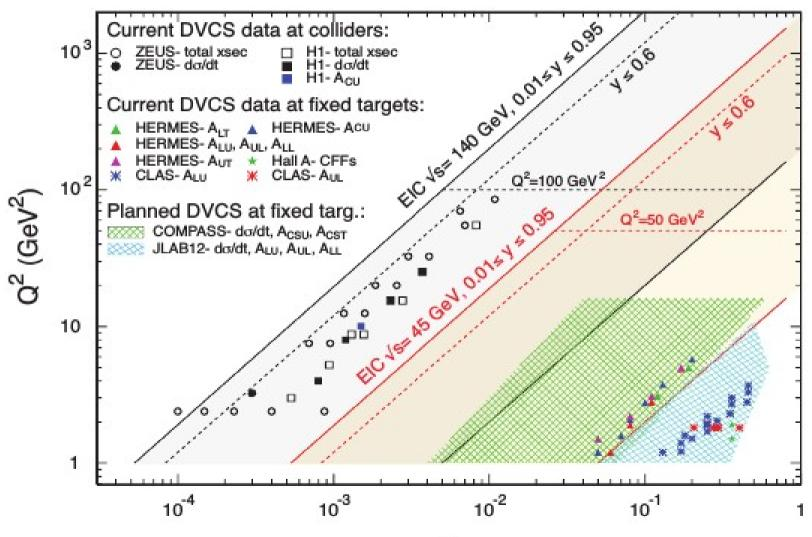




Prospects for Better Experiment

- Higher Energy is Advantageous for TCS
 - BH is smaller
 - Invariant Mass of lepton pair is larger
- Fermilab Photon Beam
 - Primary Production Target
 - Bremsstrahlung
 - Purity/Monochromatic/Intensity/Tagged

Hi Resolution Imaging



Conclusion

- Get More from the Physics with PT observables
- Tensor Polarized Observables Largely Unexplored (Big Part of Spin Physics)
- Can isolate Twist-3 GPDs of the vector and axial vector sector with T/S-like combination
- Many more fun things to do with PT

Thank You

Take a look

Extraction of Generalized Parton Distribution Observables from Deeply Virtual Electron Proton Scattering Experiments

Brandon Kriesten,^{*} Simonetta Liuti,[†] Liliet Calero Diaz,[‡] Dustin Keller,[§] and Andrew Meyer[¶]

Department of Physics, University of Virginia, Charlottesville, VA 22904, USA.

Gary R. Goldstein**

Department of Physics and Astronomy, Tufts University, Medford, MA 02155 USA.

J. Osvaldo Gonzalez-Hernandez^{††}

INFN, Torino

i) Be General and Covariant
 ii) Provide Kinematic Phase Separation
 iii) Provide Clear Information Extraction