


Dustin Keller University of Virginia





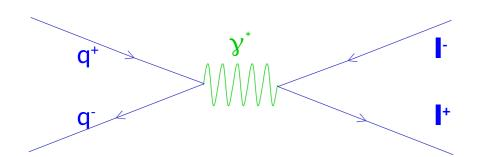
September Collaboration Meeting



- SpinQuest at Fermilab Goals
- Target and Intensity Frontier
- Status of Collaboration



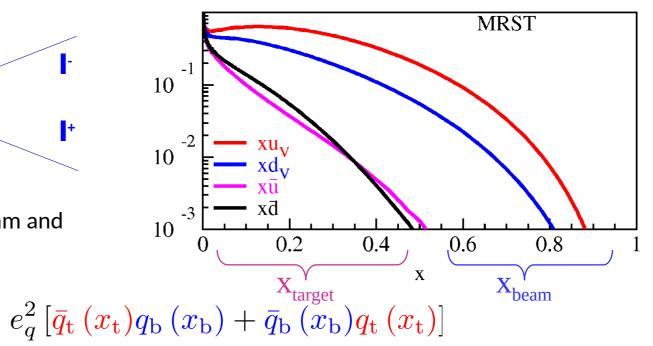
#### Drell-Yan



 Cross section is a convolution of beam and target parton distributions

$$\frac{d^2\sigma}{dx_{\rm b}dx_{\rm t}} = \frac{4\pi\alpha^2}{x_{\rm b}x_{\rm t}s} \sum_{q\in\{u,d,s,\dots\}}$$

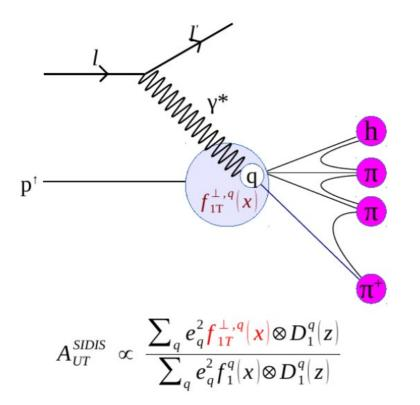
 u-quark dominance (2/3)<sup>2</sup> vs. (1/3)<sup>2</sup>



Beam	Sensitivity	Experiment
Hadron	Beam quarks target antiquarks	Fermilab, J-PARC RHIC (forward acpt.)
Anti-Hadron	Beam antiquarks Target quarks	J-PARC, GSI-FAIR Fermilab Collider
Meson	Beam antiquarks Target quarks	Compass, J-parc

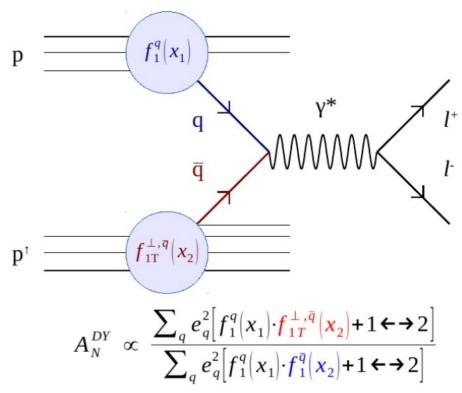
#### Accessing Quark Sivers TMDs

#### **Polarized Semi-Inclusive DIS**



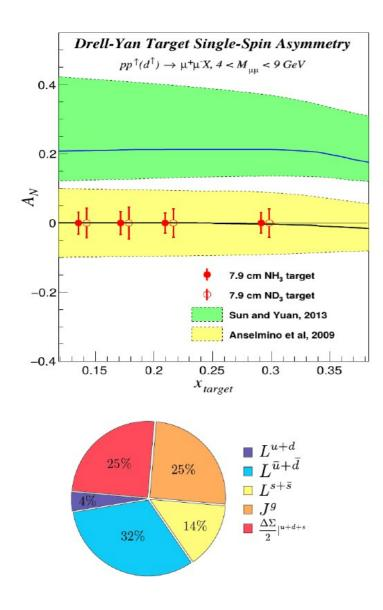
- L-R asymmetry in hadron production
- Quark to Hadron Fragmention function
- Valence-Sea quark: Mixed

**Polarized Drell-Yan** 



- L-R asymmetry in Drell-yan production
- No Quark Fragmention function
- Valence-Sea quark Isolated

## **Polarized Drell-Yan**



$$A_{N}(p_{beam}+p_{target}^{\uparrow} \rightarrow DY) \propto \frac{N_{L}^{DY}-N_{R}^{DY}}{N_{L}^{DY}+N_{R}^{DY}} \propto \frac{f_{1T}^{\perp,\bar{u}}(x_{t})}{f_{1}^{\bar{u}}(x_{t})}$$
$$A_{N}(p_{beam}+d_{target}^{\uparrow} \rightarrow DY) \propto \frac{N_{L}^{DY}-N_{R}^{DY}}{N_{L}^{DY}+N_{R}^{DY}} \propto \frac{f_{1T}^{\perp,\bar{d}}(x_{t})}{f_{1}^{\bar{d}}(x_{t})}$$

- First measurement of sea quark Sivers (ū, d)
- Sign and value
  - Result has strong implications for O.A.M. in spin puzzle
- If nonzero, "smoking gun" for Sea quark O.A.M.
- If zero, where is proton spin coming from?

# SpinQuest Goals

- Separately measure Sivers function for the sea
- Measure Sign and Magnitude
- Measurement of Sivers function for gluons (J/psi SSA)
- Polarized dbar to ubar ratio

Extensions: transversity, tensor charge, tensor polarized observables, dark sector, polarized proton beam,...

#### **Physics Case**

- Exploring the contribution of orbital angular momentum
- Interference between spin-flip and non-flip amplitudes with phase dependence
- Soft gluons
  - Gauge link required for color gauge invariance
  - Testing interplay between time-reversal symmetry and gauge symmetry

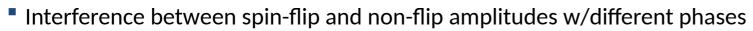
# SpinQuest Goals

• Consider a nucleonic pion cloud  $|p\rangle = |p_0\rangle + |N\pi\rangle + |\Delta\pi\rangle + ...$ 

> Pions  $J^{p}=0^{-}$  Negative Parity Need L=1 to get proton's  $J^{p}=\frac{1}{2}^{+}$

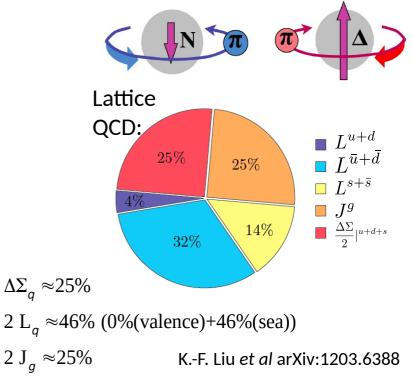
Sea quarks should carry orbital angular momentum.

```
QDC Gauge Invariance
```



- Soft gluons
  - "gauge links" required for color gauge invariance
  - -Re-interactions are final (or initial) state ... and may be process dependent!

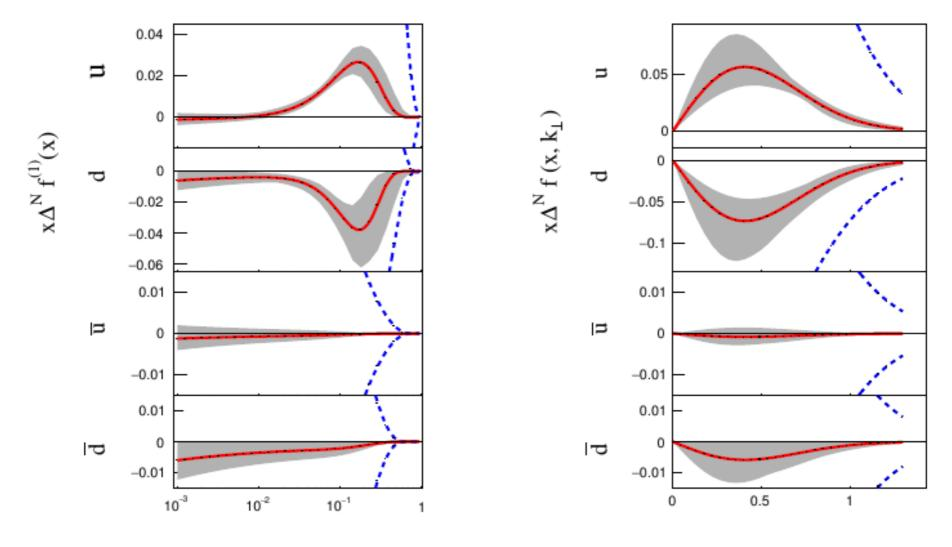
$$\left. f_{1T}^{\perp} \right|_{\text{SIDIS}} = - \left. f_{1T}^{\perp} \right|_{\text{DY}}$$



#### New World Data Fit

M. Anselmino,<sup>a,b</sup> M. Boglione,<sup>a,b</sup> U. D'Alesio,<sup>c,d</sup> F. Murgia<sup>d</sup> and A. Prokudin<sup>e,f</sup>

ARXIV EPRINT: 1612.06413

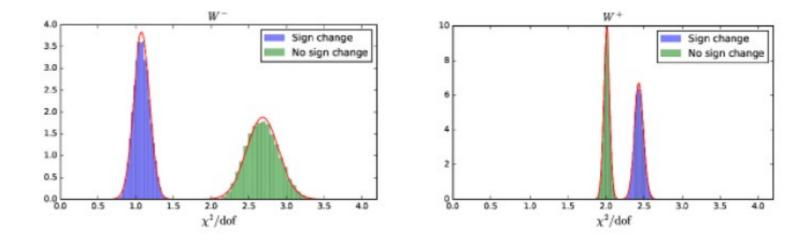


 $k_{\perp}(GeV)$ 

### New World Data Fit

"Interesting" example by M. Anselmino et al (2017)

The sign-change (QCD prediction) is tested using the DY data of the W production from RHIC



- The chi-square pdf with/without sign-change assumption applied to the DY data from RHIC which are the only available data of Sivers asymmetry from the DY process
- No solid conclusion about the sign-change as predicted by QCD
- Our SpinQuest data will have a big impact

#### Proton Beam at FNAL



- 120 GeV proton beam
- √s = 15.5 GeV
- Projected Beam for E1039
  - Beam: 5x10<sup>12</sup> p/spill; spill is 5 s/min
  - Protons on target per year
    - 7x10<sup>17</sup>

# Advantage of the Main Injector

The (very successful) past: Fermilab E866/NuSea

 $4\pi\alpha^2$  1

 $9x_1x_2$ 

- Data in 1996-1997
- <sup>1</sup>H, <sup>2</sup>H, and nuclear targets
- 800 GeV proton beam

 $dx_1 dx_2$ 

Fermilab E906

Data in 2010

<sup>1</sup>H, <sup>2</sup>H, and nuclear targets

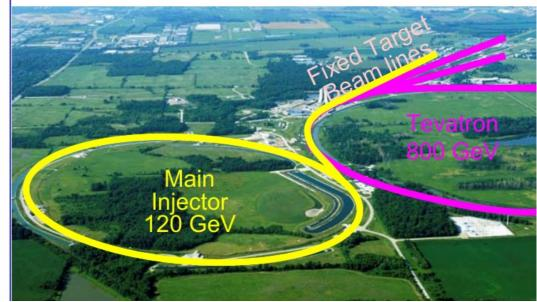
 $e_i^2 [q_{ti}(x_t)\bar{q}_{bi}(x_b) + \bar{q}_{ti}(x_t)q_{bi}(x_b)]$ 

120 GeV proton Beam And E1039

Cross section scales as 1/s
 7 × that of 800 GeV beam

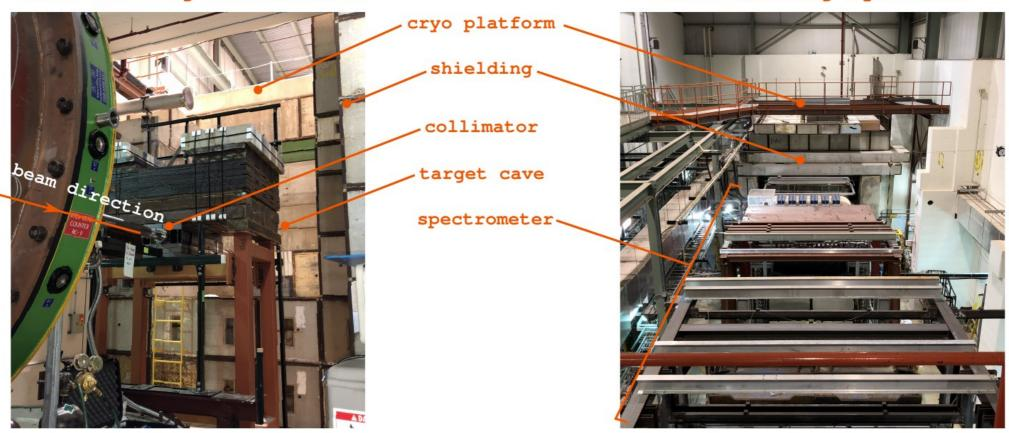
- Backgrounds, primarily from J/ψ decays scale as s
  - 7 × Luminosity for same detector

rate as 800 GeV beam
50× statistics!!



#### O special thanks to Fermilab support

- beamline: new collimator
- new radiation shielding design
- new cryo platform for polarized target infrastructure
- polarized target cave: new location 300cm upstream of FMAG

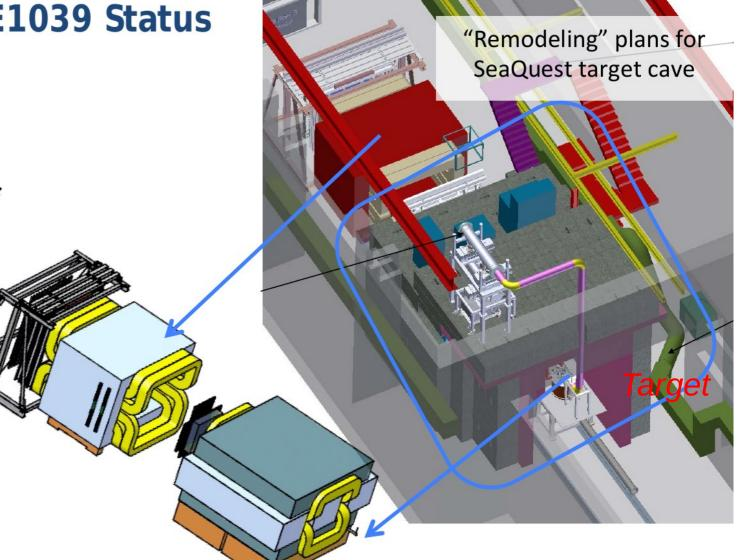


NM3: looking downstream

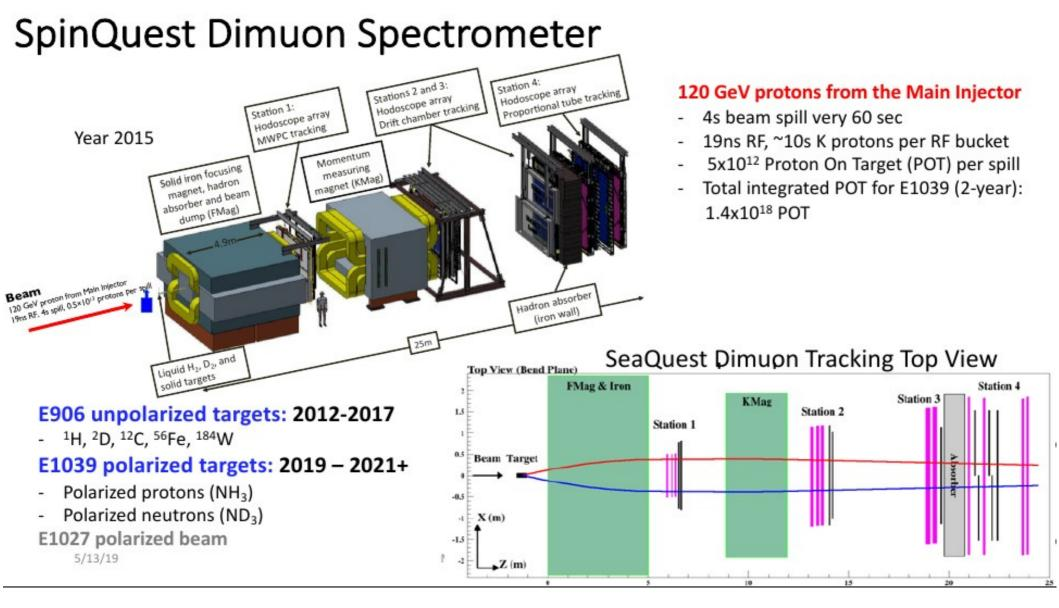
NM4: looking upstream

#### Experimental Setup for E1039

#### SeaQuest E1039 Status

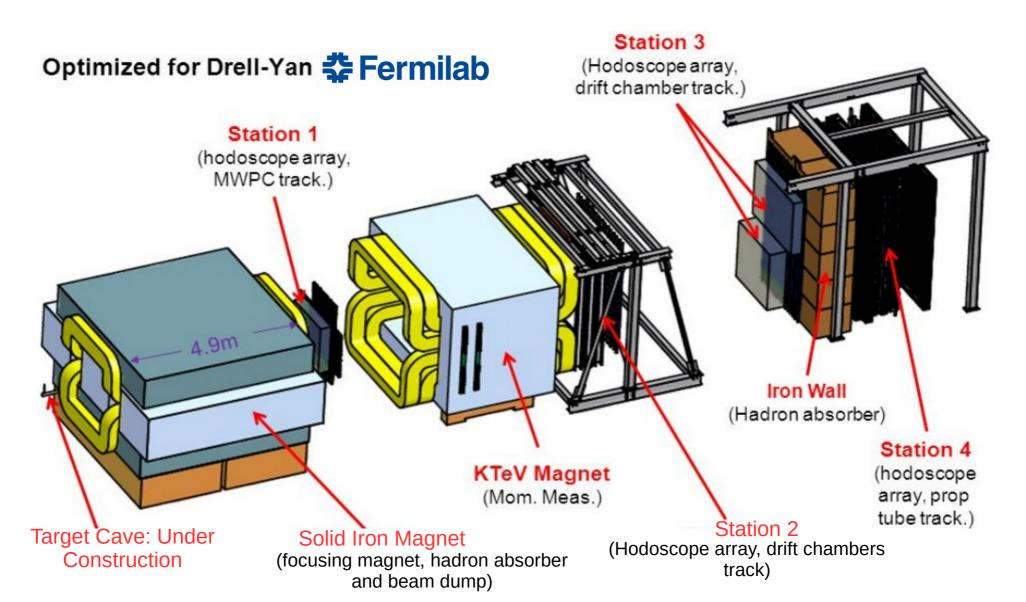


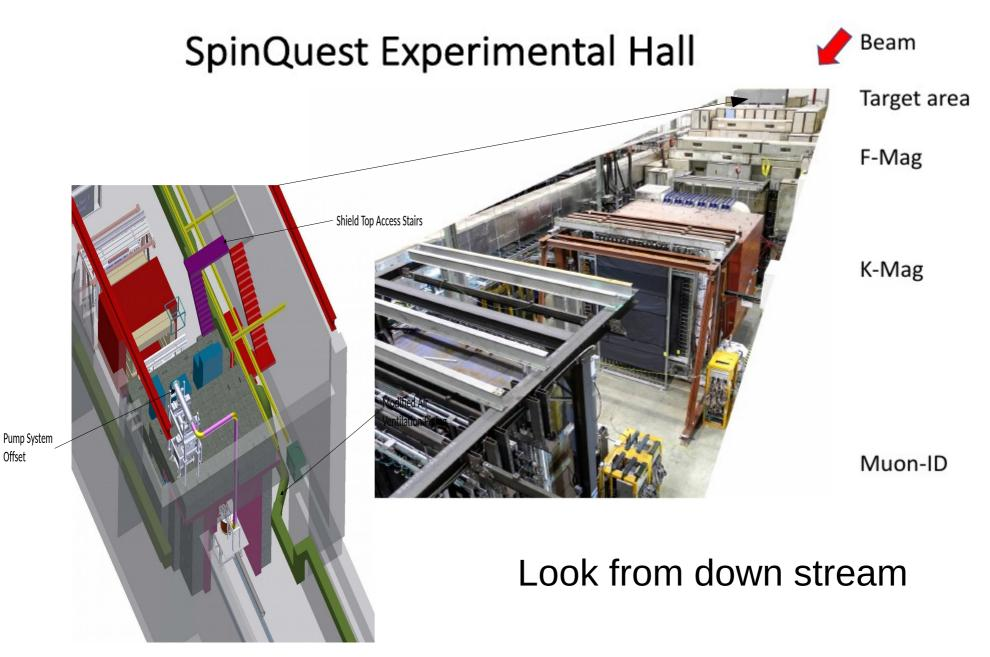
#### NM4 Detector



## **Experimental Setup for E1039**

#### **Detector Pack**

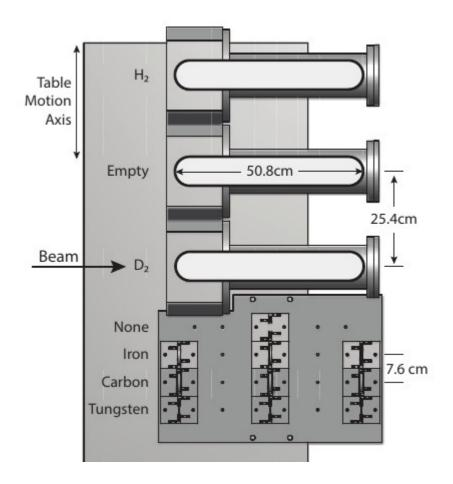




**Target Cave** 

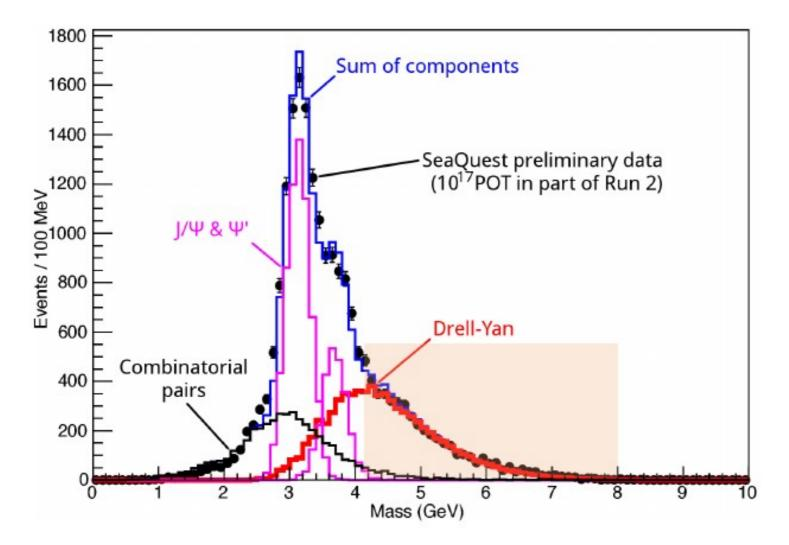
# E906 Unpolarized Physics Program

- Thin targets: ~10% interaction length
  - Liquid H/D
  - Solid C, Fe, W
- Physics
  - Sea quark flavor asymmetry, dbar/ubar
  - Quark energy loss in p+A collisions, dE/dx
  - TMD and more ...
- Experimental runs 6 years
  - 2012 commissioning
  - 2017 completed



## Preliminary Look from SeaQuest

Dimuon Mass from SeaQuest/E906



# SeaQuest Status (E906)

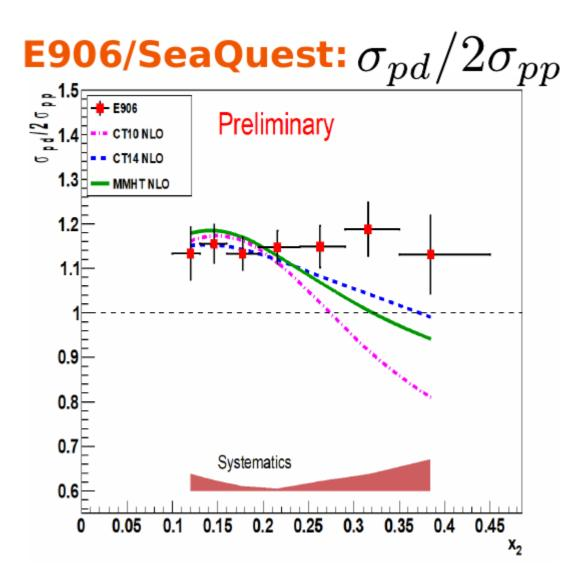
Main Injector beam in a slow spill difficult to obtain good duty factor

- 1.4×10<sup>18</sup> of the 5.3×10<sup>18</sup> approved "live protons"
- 1.7×10<sup>18</sup> of the 7×10<sup>18</sup> protons with good duty factor

 $3.5 \times 10^{17}$  live protons  $\frac{1}{4}$  of recorded protons

Caveats:

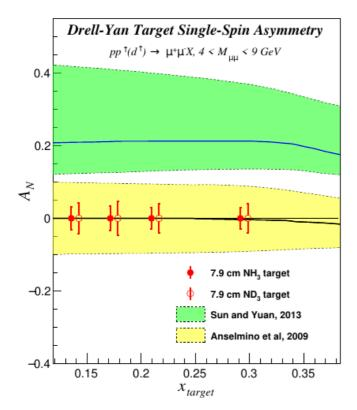
- Rate dependence correction has a kinematic dependence
- Leading order extraction
  - NLO code tested
- Correct method -> global fit
- Large x<sub>beam</sub> dbar/ubar



#### **SpinQuest Projections**

#### Projected Drell-Yan Transverse Single Spin Asymmetry

$$A_N^{DY} \propto rac{u(x_b) \cdot f_{1T}^{\perp,ar{u}}(x_t)}{u(x_b) \cdot ar{u}(x_t)}$$



	$x_2$ bin	$< x_2 >$	$\mathrm{NH}_3~(p^{\uparrow})$		$ND_3 (d^{\uparrow})$		$n^{\uparrow}$
			N	$\Delta A \ (\%)$	N	$\Delta A \ (\%)$	$\Delta A(\%)$
	0.10 - 0.16	0.139	$5.0 \times 10^{4}$	3.2	$5.8 \times 10^{4}$	4.3	5.4
	0.16 - 0.19	0.175	$4.5 \times 10^4$	3.3	$5.2 \times 10^4$	4.6	5.7
	0.19 - 0.24	0.213	$5.7  imes 10^4$	2.9	$6.6  imes 10^4$	4.1	5.0
	0.24 - 0.60	0.295	$5.5  imes 10^4$	3.0	$6.4  imes 10^4$	4.1	5.1

 $\delta A = \frac{1}{f} \frac{1}{P} \frac{1}{\sqrt{N^+ + N^-}}$ 

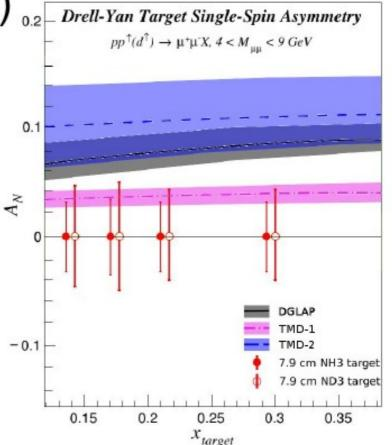
$$f = \frac{N_D \sigma_{D,H}}{N_N \sigma_N + N_D \sigma_D + \Sigma N_A \sigma_A}$$

Others: Nitrogen, Helium, Target cell, Aluminum, Thin beam window, NMR coil, ...

# **Projections of Systematics**

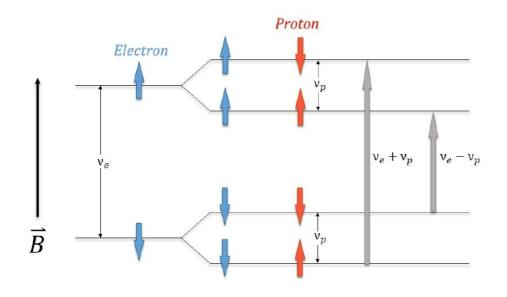
#### Error estimates (non-exhaustive)

- Statistical: 3%-5% absolute error
  - Dependent on polarization, dilution, events
  - Dependent on run time
- Systematic: Mostly relative error, some absolute. Numbers listed hopeful upper bounds
  - Target: ~6/7% (P/D)
    - Dilution: 3%
    - Packing Fraction: 2%
    - Density: 1%
    - Polarization: 2.5%/4.5% (P/D)
    - Polarization Homogeneity: 2%
    - Uneven Decay: 3%
    - Alignment: small absolute possible
  - o Beam: 2.5%
    - Relative Luminosity: 1%
    - Drifts: 2% (Absolute possible)
    - Scraping: 1%
  - Detector: 1% (Some relative, Absolute possible)



DGLAP: M. Anselmino et al arXiv:1612.06413 TMD-1: M. G. Echevarria et al arXiv:1401.5078 TMD-2: P. Sun and F. Yuan arXiv:1308.5003

## **Dynamic Nuclear Polarization**



- Dynamic Nuclear Polarization
  - Dope target material with paramagnetic centers:

chemical or irradiation doping to just the right density (1019 spins/cm3)

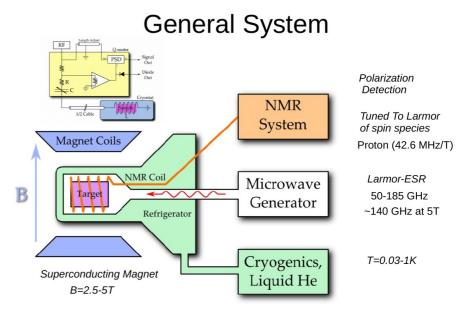
- Polarize the centers: Just stick it in a magnetic field
- Use microwaves to transfer this polarization to nuclei: mutual electron-proton spin flips re-arrange the nuclear Zeeman populations to favor one spin state over the other
- Optimize so that DNP is performed at *B/T* conditions where electron t<sub>1</sub> is short (ms) and nuclear t<sub>1</sub> is long (minutes or hours)

$$P_{TE} = \frac{e^{\frac{\mu B}{kT}} - e^{\frac{-\mu B}{kT}}}{e^{\frac{\mu B}{kT}} + e^{\frac{-\mu B}{kT}}} = \tanh\left(\frac{\mu B}{kT}\right)$$

#### Successful material for DNP characterized by three measures:

- 1. Maximum polarization
- 2. Dilution factor
- 3. Resistance to ionizing radiation

Material	Butanol	Ammonia, NH <sub>3</sub>	Lithium Hydride, <sup>7</sup> LiH
Dopant	Chemical	Irradiation	Irradiation
Dil. Factor (% )	13.5	17.6	25.0
Polarization (% )	90-95	90-95	90
Material	D-Butanol	D -Ammonia, ND <sub>3</sub>	Lithium Deuteride, <sup>6</sup> LiH
Dil. Factor (% )	23.8	30.0	50.0
Polarization (% )	40	50	55
Rad. Resistance <i>Comments</i>	moderate Easy to produce and handle	high Works well at 5T/1K	very high Slow polarization, but long T <sub>1</sub>



#### **Polarized Target**

Material	Dens. (g/cm <sup>3</sup> )	Length (cm)	Interaction Length (cm)	Dilution Factor	Packing Fraction	$\langle P_z \rangle$
NH <sub>3</sub>	0.867	7.9	91.7	0.176	0.6	80%
$ND_3$	1.007	7.9	82.9	0.3	0.6	32%

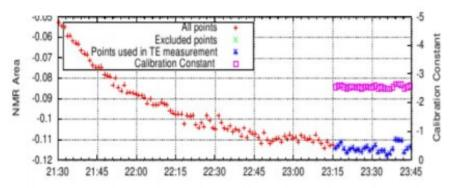
-0.001

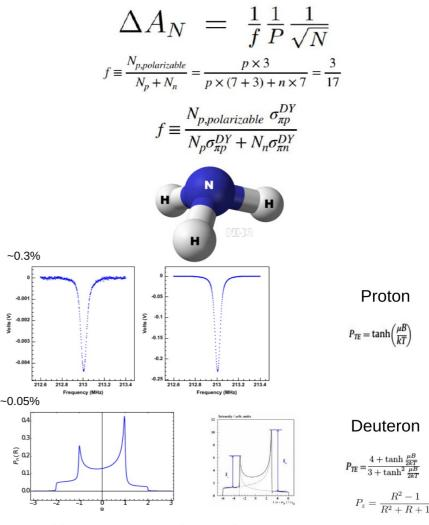
0.3

P<sub>n</sub>(R)

ε

- 3 probes over length of target.
- NMR expected to have 2-3% error for proton 4-5% for deuteron. Deuteron signal order of magnitude smaller.
- If coils moved outside cup, possible increase in uncertainty for deuteron.
- Need time to thermalize. Need 3xt1 (relaxation rate, ~10 min for proton, 1 hour for deuteron). 2-3x more error if rushed.
- Built-in error for neutron polarization from deuteron.





Neutron  $P_n = (1 - 1.5\alpha_D)P_d \approx 0.91P_d$ 

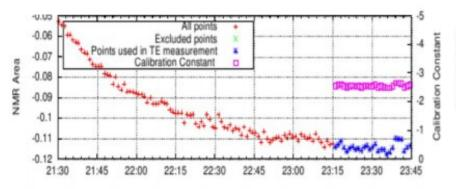
#### **Polarized Target**

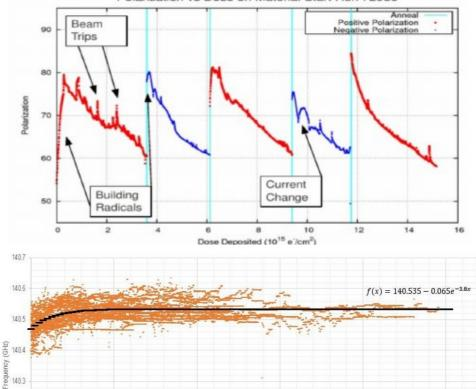
Material	Dens. $(g/cm^3)$	Length (cm)	Interaction Length (cm)	Dilution Factor	Packing Fraction	$\langle P_z \rangle$
NH <sub>3</sub>	0.867	7.9	91.7	0.176	0.6	80%
$ND_3$	1.007	7.9	82.9	0.3	0.6	32%

140.2

139.9

- 3 probes over length of target.
- NMR expected to have 2-3% error for proton 4-5% for deuteron. Deuteron signal order of magnitude smaller.
- If coils moved outside cup, possible increase in uncertainty for deuteron.
- Need time to thermalize. Need 3xt1 (relaxation rate, ~10 min for proton, 1 hour for deuteron). 2-3x more error if rushed.
- Built-in error for neutron polarization from deuteron.



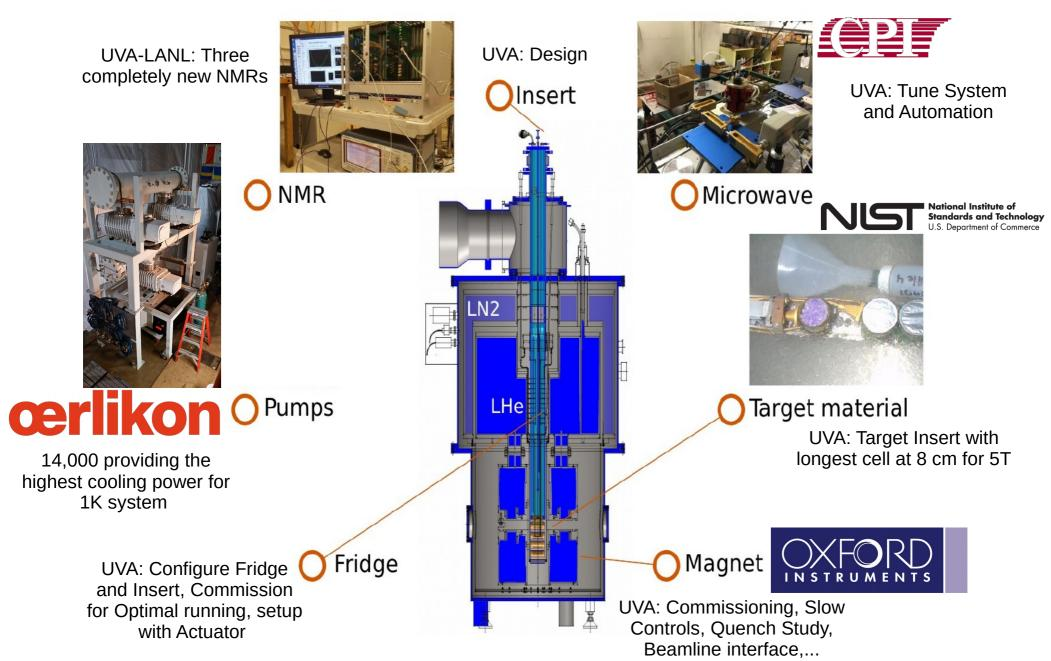


Dose Deposited (1015 e-/ cm2)

 $f(x) = 140.1 + 0.045e^{-0.38x}$ 

#### Polarization vs Dose on Material Start Run 72986

#### **Firsts for Polarized Targets**



#### Polarized target on the Intensity Frontier

Highest Intensity proton beam on polarized target with 4.4x10<sup>12</sup> over 4.4s spill

- 8 cm long target cell of solid: NH<sub>3</sub> and ND<sub>3</sub>
- Several watts of cooling power: 14,000 m<sup>3</sup>/hour pumping
- 5T vertically pointing SC magnet: Pushing critical temp each spill
- Luminosity of around 2X10<sup>35</sup> cm<sup>-2</sup> s<sup>-1</sup>




## Target Insert

Carbon fiber with copper heat sink

20X27 mm elliptical cells

long cell length microwave horn



- 3 NMR coils per cell
- 8 cm long target cell of solid: NH<sub>3</sub> and ND<sub>3</sub>
- Standard Insert has 3 cells
- One centering cell
- Elliptically shaped to match profile

#### **Target Performance**

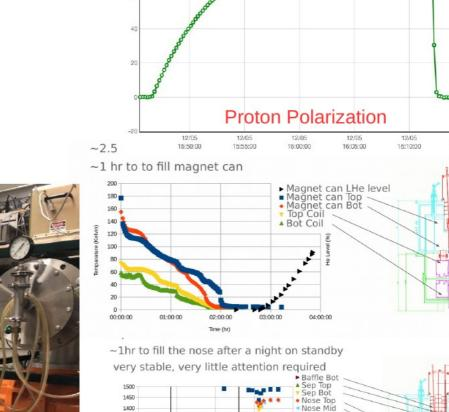
95%

Polzn



HELIUM

#### Insert in LN2

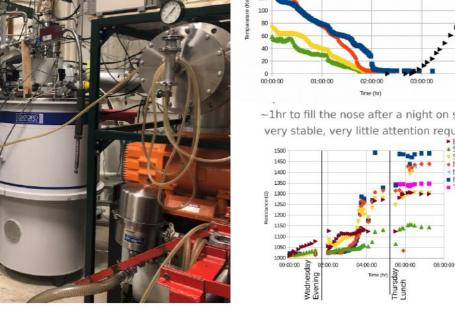


Nose Bot

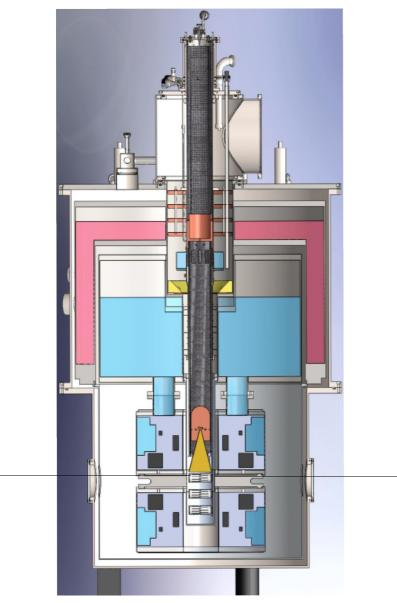
Target Cu

12/05

16:15:00



#### Polarized target on the Intensity Frontier





# **DNP Refrigerator**



#### Cave Setup in Fermilab NM4



## SpinQuest He-Liquefier

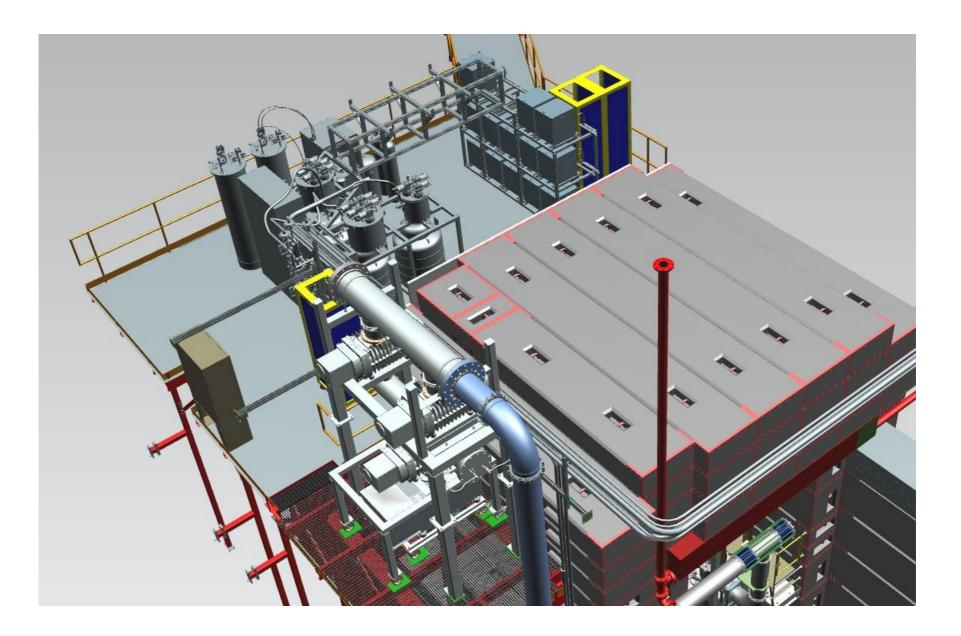


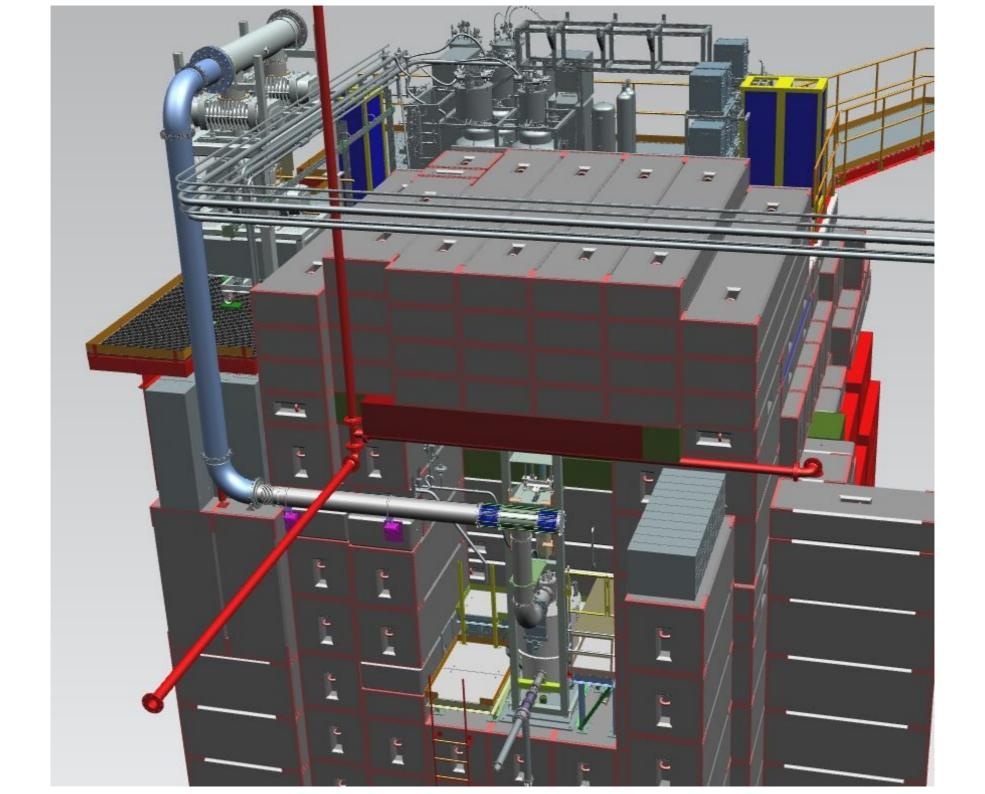
Modern He-Gas Recovery, Purification and Liquefier system

- Model QDHRR100 (2 units: 200 LPD)
- Turn-key/low maintenance system
- 135 LPD required at target for sustainable running
- 200 LPD need before transfer (fill over 60 min.)
- LANL/UVA purchase for SpinQuest

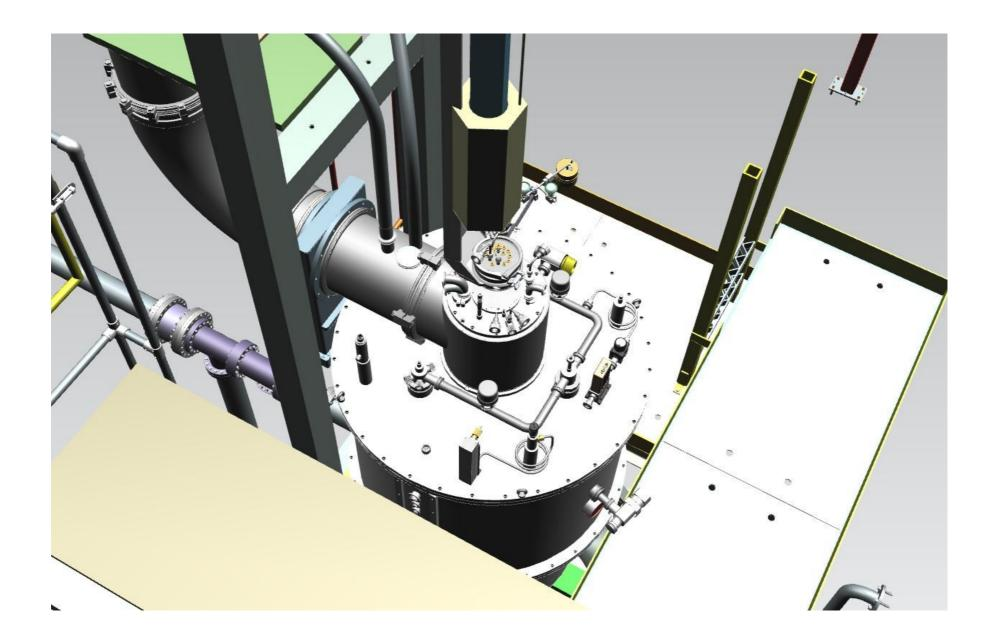


## Cryo-Platform

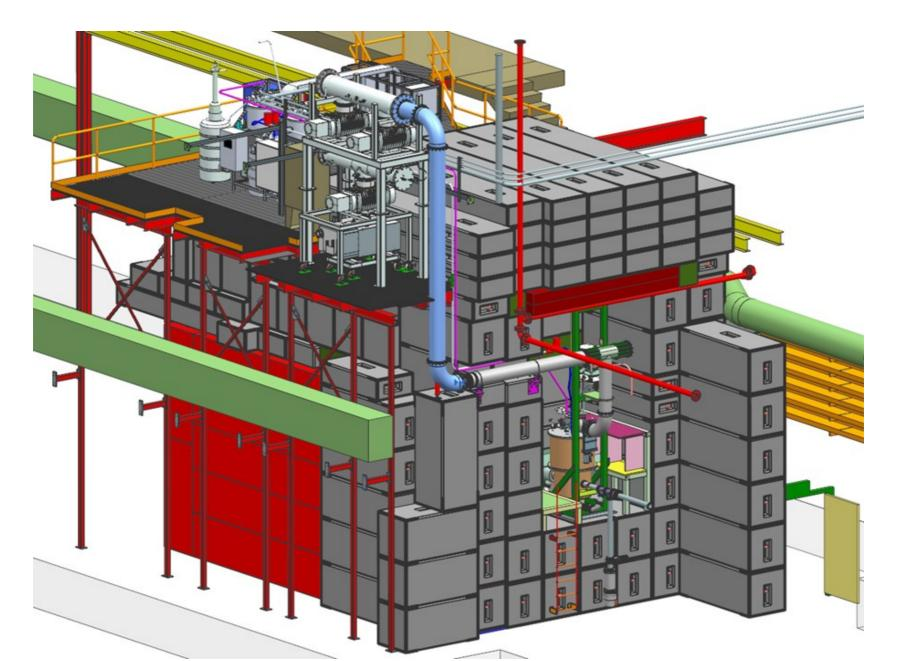




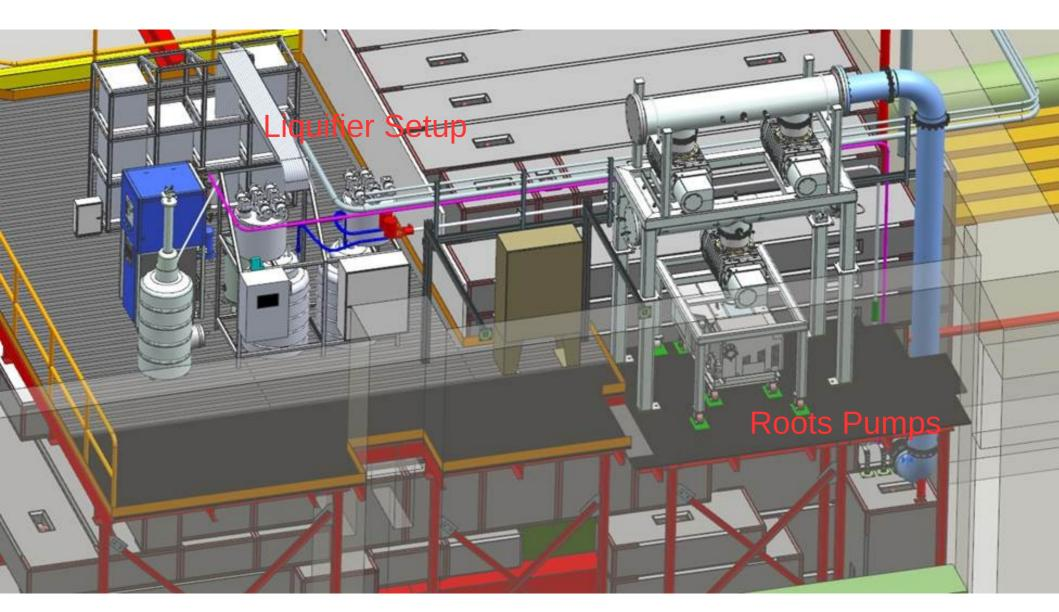
## **DNP Fridge Access**



#### Target Cave from Upstream



### Cryo-platform



# **Polarized Target Frontier**

VS

#### SpinQuest

- Cycle Time: Every 55.6 seconds
- Spill Length: 4.4 seconds
- Beam Intensity: 1.0X1012 protons/sec

#### Limiting Factors: - Fridge Cooling Power

- Heat load to SC Magnet
- Cycle Time

Highest Cooling Power DNP Evaporation System:

- Running at 20 SLPM have 1.4 W of cooling power
  - For 4.4 sec receive 0.4 W of heat load from protons
  - Continuous DNP microwave heat load 0.65 W
- Super conducting magnet critical temperature 7.5 K @ 5T
- Cycle gives time to cool

BNL:

Energy	24 GeV
Cycle Time	3 seconds
Spill Length	1 second
Beam Intensity	$2 \times 10^{11}$ protons/pulse

BNL :  $4.0X10^{12}$  protons/min - 4 cm FNAL :  $5-4.4X10^{12}$  protons/min - 8 cm

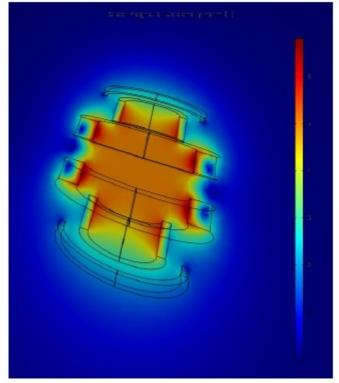
# Field Measurement and Map

Measure Homogeneity using NMR and Hall Probe

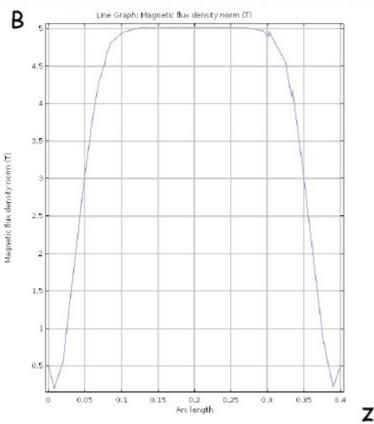
Accurate Field Map

Measure outside fringe field and map to simulated field

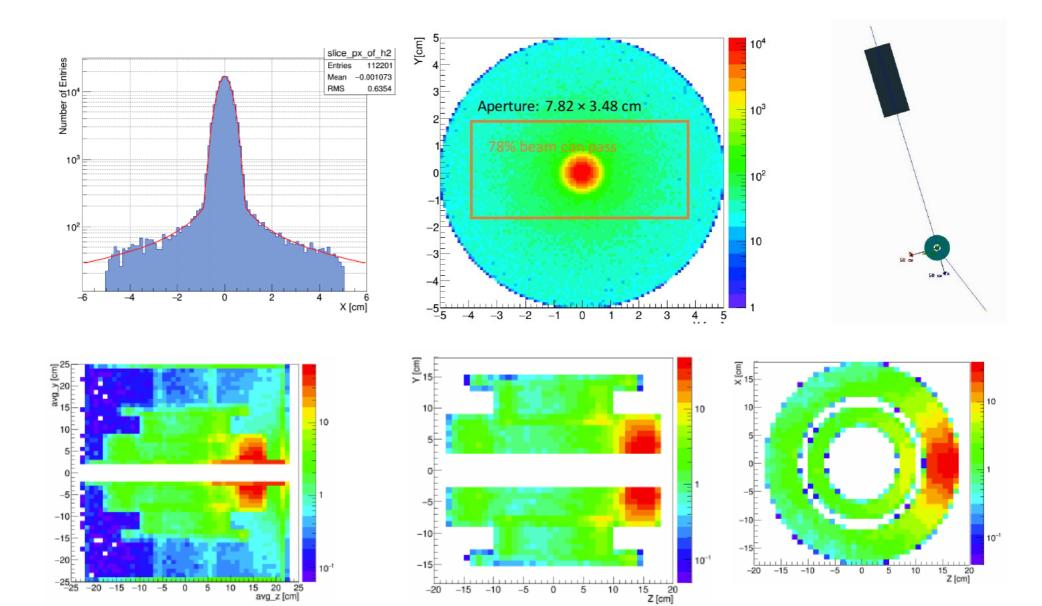
We achieve a high level of homogeneity around the target area & along the beam line:



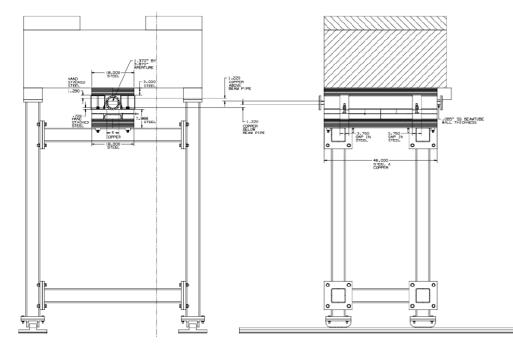
High level of homogeneity in the target area

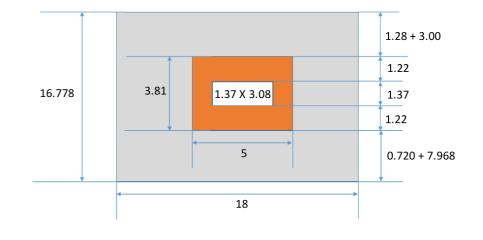



#### $Geant \rightarrow COMSOL$

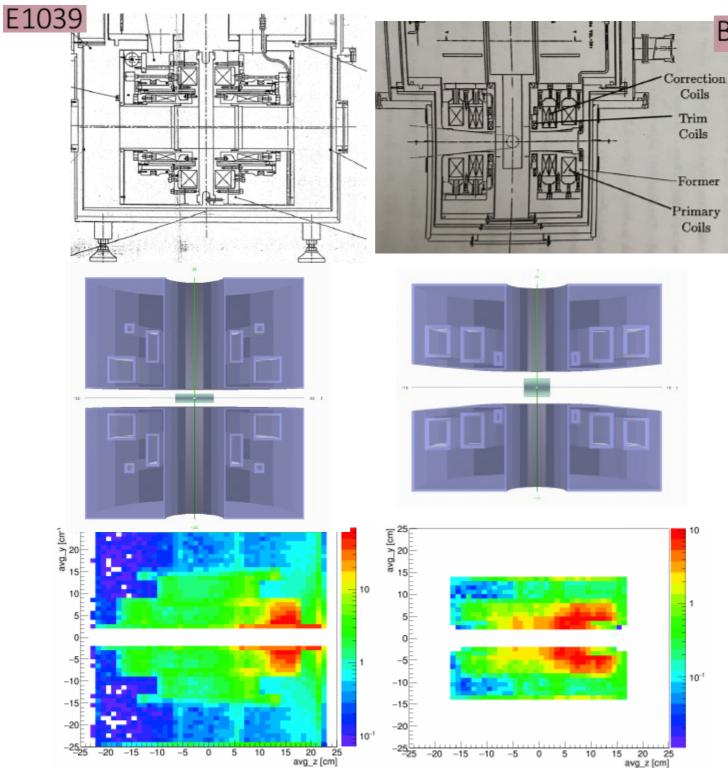


### SpinQuest Beam Collimator









#### **BNL** target

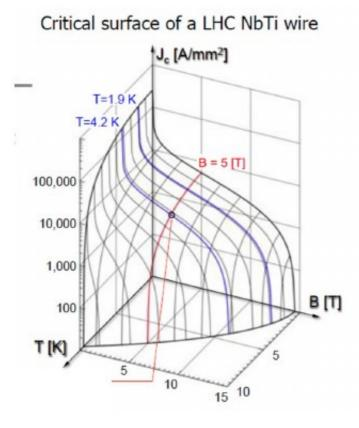
Solidworks → Geat4 Based on drawings and measurements

Simulation contain SS former, LHe, vessels, target cell, target material

Then look at energy deposition in the SC coils

## **Quench Threshold**

#### Introduction: Quench definition



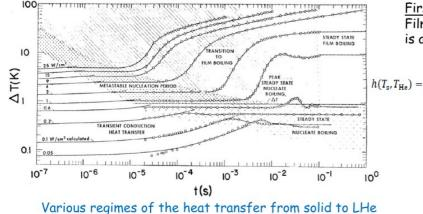
The critical surface is defined from the temperature (T), magnetic field (B), and the surface current (J)

Magnet quench if the T, B or J lie outside the critical surface

For B = 5 T, The maximum temperature that the magnet can hold is around 7.2 K

# Physics of the Quench

#### Approximation Strategy



<u>First</u>, Steady state Film boiling regime is applied

 $h(T_{\rm s}, T_{\rm He}) = a_{\rm FB-I}(T_{\rm s} - T_{\rm He}).$ 

the effective thermal parameter

Rayleigh's formula

Second, we consider the superconducting magnet as a composite material with

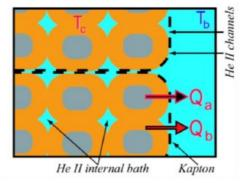
$$\frac{k_{eff}}{k_m} = 1 + \frac{3\phi}{\left(\frac{k_1 - 2k_m}{k_1 - k_m}\right) - \phi + 1.569 \left(\frac{k_1 - k_m}{3k_1 - 4k_m}\right) \phi^{\frac{10}{3}} + \dots}$$

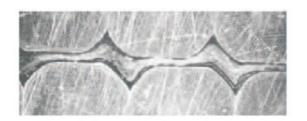
embedded in a continuous matrix

Rayleigh's model consist of parallel cylinders

<u>Third</u>, we parameterize some of the unknown properties by the effective surfaces that are in direct contact with the LHe:

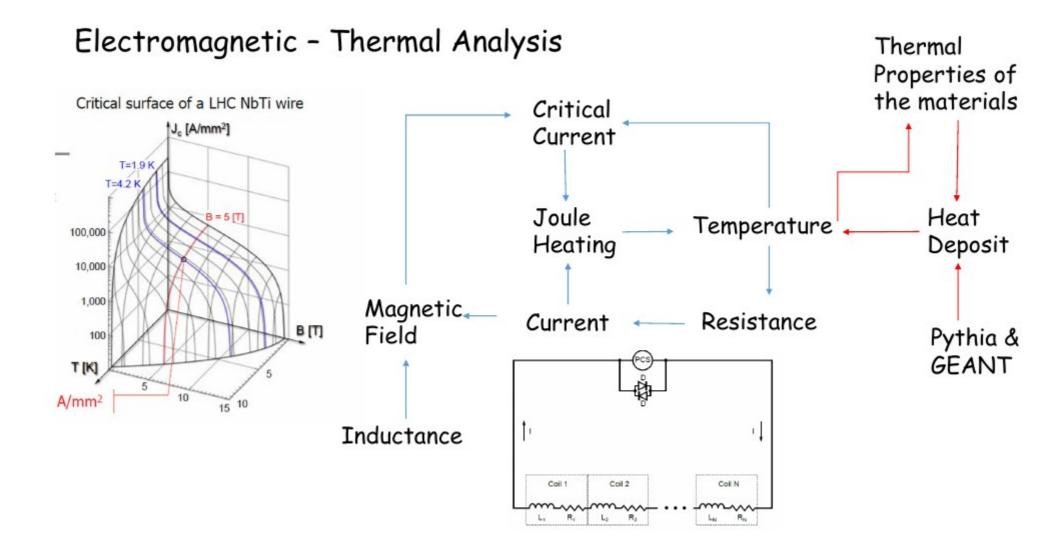
- · Perimeter of the He void
- Insulation
- Former





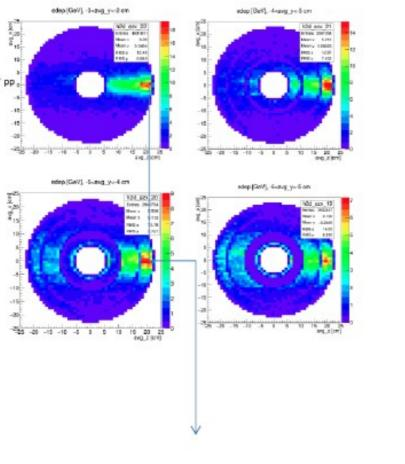
Microscopic view of the cable

### SpinQuest Target Manget Analysis

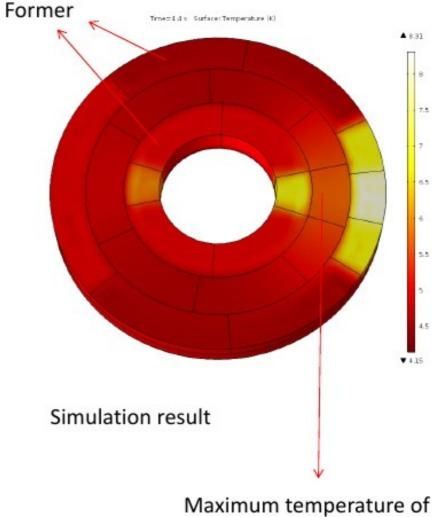


### **Determine Heat load**

#### What we have currently



Maximum hot spot around 18000 W/m^3

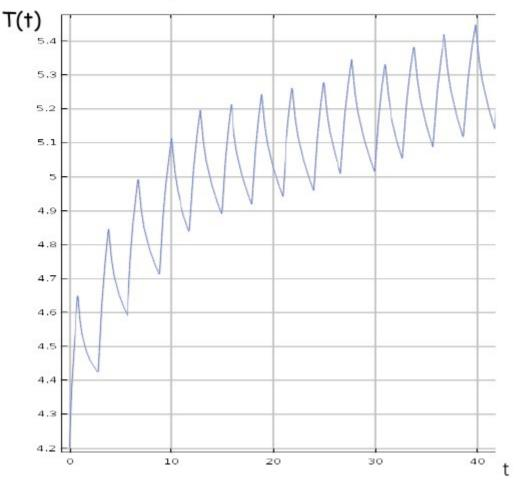


coil around 5.7 K

# **Historical Test**

#### Results on BNL experiment

The maximum temperature of the coil as a function of time



Maximum Temperature profile Tmax(t) for BNL:

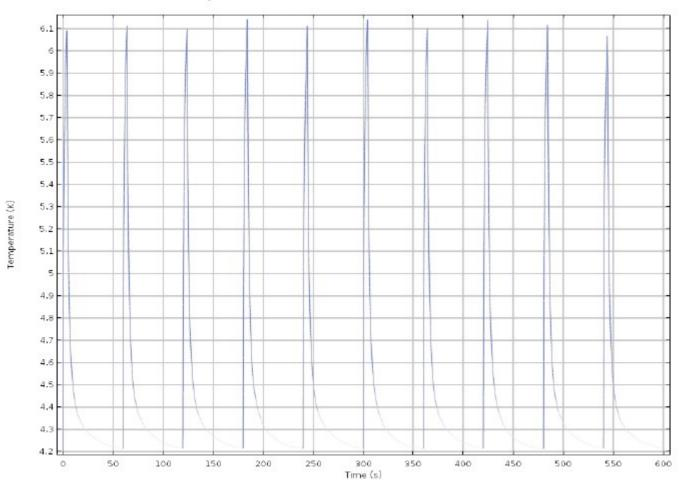
- · 24 GeV proton
- 2e11 proton/s
- Teflon Target

Notes:

- The BNL magnet was quenched in this setup (Teflon target & 2e11 proton/s)
- The simulation results "indicate" quench -> The heat is accumulated over time
- There is an issue about numerical convergence issue for longer run that need to be fixed -> require extremely fine Mesh and time step

## SpinQuest Target Magnet

#### The maximum temperature of the coil as a function of time



Maximum Temperature profile Tmax(t) for E1039:

- 120 GeV proton
- 1e12 proton/s
- NH3 Target

Conclusion: It is save to run at 1e12 proton/s but I recommend this intensity to be considered as the upper limit

# Prep for Quench Commissioning

#### Before Commissioning run

- Fix the numerical convergence issue
- Overleaf documentation (collaborative LaTex editor)
- Fine tuning geometry
- Systematic study
- Install 8 temperature sensor (Carlos)
- Create Temperature prediction for those sensors as a function of beam intensity

During Commissioning run

 Compare the simulation prediction vs experiment



## Prep for Quench Commissioning



#### Type-T Thermocouples Cu-CuNi

## Insider Schedule

Near Term Goals

- Some spectrometer commissioning with cosmic rays
- Trigger configuration testing
- Long term counters/chambers
- Coarse alignment of spectrometer (reconstructed cosmic tracks)

Hall schedule:

- Complete electrical installation for cryo platform: 9/20
- Initial Target Magnet Survey: 9/12
- Install cryo platform decking: 9/23
- Install target in cave: maybe require Inspector (Safety Review)
- → Need to be running in control room for overnight runs
- → Running Event Display
- → Online detector monitoring
- → Slow controls (detector voltages/currents, environmental monitoring)
- → Target vacuum plumbing

Accelerator Operations:

- → Accelerator shutdown underway
- → Beam to switchyard 11 Nov. 2 Dec.

#### Status of Collaboration

#### Collaboration



INSTITUTION	FULL MEMBERS	AFFILIATE MEMBERS		
Abilene Christian University	Donald Isenhower (PI), Michael Daugherity, Shon Watson	Haley Stien, John Marsden, Mitchell Schneller, Nathan Rowlands, Roy Salinas, Rusty Towell, Shannon McNease, Yves Ngenzi, Thomas Fitch		
Argonne National Laboratory	Paul Reimer (PI), Donald Geesaman	Kawtar Hafidi, Kevin Bailey, Thomas O'Connor, Zhihong Ye, Benjamin Zeidman		
Fermi National Accelerator Laboratory	Richard Tesarek (PI), Carol Johnstone, Charles Brown			
КЕК	Shin'ya Sawada (PI)	Shigeru Ishimoto		
Los Alamos National Laboratory	Kun Liu (SP), Mikhail Yurov, Chun-Min Jen, Ming Liu, Xuan Li, Walter Sondheim, Zhaohuizi Ji	Jan Boissevain, Melynda Brooks, Matt Durham, David Kleinjan, Sho Uemura, Cesar Da Silva, Patrick McGaughey, Andi Klein		
Mississippi State University	Lamiaa El Fassi (PI)	Dipangkar Dutta		
New Mexico State University	Stephen Pate (PI), Vassili Papavassiliou, Haiwang Yu, Abinash Pun, Forhad Hossain			
RIKEN	Yuji Goto (PI)			
Tokyo Institute of Technology	Kenichi Nakano (PI), Toshi-Aki Shibata			
University of Colorado, Boulder	Edward Kinney (PI)			
University of Illinois, Urbana-Champaign	Jen-Chieh Peng (PI), Yen-Chu Chen, Ching Him Leung	Naomi Makins, Daniel Jumper, Jason Dove, Mingyan Tian, Bryan Dannowitz, Randall McClellan, Shivangi Prasad		
University of Michigan	Wolfgang Lorenzon (PI), Minjung Kim, Noah Wuerfel	Daniel Morton, Richard Raymond, Marshall Scott		
University of New Hampshire	Karl Slifer (PI), David Ruth	Maurik Holtrop		
University of Virginia	Dustin Keller (SP), Joshua Hoskins, Zulkaida Akbar, Carlos Ramirez	Donal Day, Donald Crabb, Jixie Zhang, Oscar Rondon, Liliet Diaz, Arthur Conover, Brandon Kriesten, Simonetta Liuti, Ellen Brown, Blaine Norum, Matthew Roberts		
Yamagata University	Yoshiyuki Miyachi (PI), Genki Nukazuka	Takahiro Iwata, Norihiro Doshita		

#### **Current Coordinators**

Co-spokespersons K. Liu (LANL) D. Keller (UVA)

#### **Collaboration Coordinators**

Run	Physics	Analysis	Systems	Shift
Coordinator x 2	Coordinator	Coordinator	Coordinator	Coordinator
R. Tesarek	K. Nakano	Z. Akbar	C. Ramirez	Y. Miyachi
(FNAL)	(TokyoTech)	(UVA)	(UVA)	(Yamagata)
J. Hoskins	Z. Akbar	K. Nakano	Y. Sumo	D. Ruth

Talks	Information	International	Outreach	Service	Backup Run
Coordinator	Coordinator	Coordinator	Coordinator	Coordinator	Coordinator
W. Lorenzon	S. Pate	S. Sawada	TA. Shibata	P. Reimer	J. Hoskins
(Michigan)	(NMSU)	(KEK)	(TokyoTech)	(ANL)	(UVA)
<sup>3/6/2019</sup> V. Papavassiliou	K. Liu	TA. Shibata	S. Sawada	D. Keller	9 M. Yurov

#### Critical Systems Experts

Polarized Target	Wire Chambers	Hodo.	Prop. tubes	Beam Cerenkov	Slow Control	Offline Software	NIM Trigger	FPGA Trigger	L3 Trigger	DAQ	Online Software
D. Keller (UVA)	CM. Jen (LANL)	F. Hossain (NMSU)	Helen Ji (LANL)	R. Tesarek (FNAL)	M. Yurov (LANL)	Postdoc (NMSU)	F. Hossain (NMSU)	M. Kim (UMich)	New PD (MSU)	YC. Chen (UIUC)	K. Nakano (Tokyo)
C. Ramirez (UVA)	C. Brown (FNAL)	C. Ramirez (UVA)	X. Li (LANL)		D. Ruth (UNH)	Z. Akbar (UVA)	C. Brown (FNAL)	N. Wuerfel (UMich)	L. El Fassi (MSU)	Z. Zang (LANL)	K. Liu (LANL)
J. Hoskins (UVA)	K. Nakano (Tokyo)	D. Isenhower (ACU)			J. Hoskins (UVA)					P. Reimer (ANL)	
Z. Akbar (UVA)	L. El Fassi (MSU)									H. Leung (UIUC)	
D. Ruth (UNH)	Y. Goto (RIKEN)										
G. Nukazuka (Yama)	Y. Miyachi (Yama)										
F. Hossain (NMSU)											
A. Conove∌/ (UVA)	6/2019										10

#### Summary and Outlook

Experiments	Run Time	Collision Types	Physics
E906	2012-2017	p + targets (H, D, C, Fe, W)	<ul> <li>dbar/ubar asymmetry</li> <li>quark dE/dx</li> </ul>
E1039	2018 – 2021+	p + pol. targets (NH <sub>3</sub> , ND <sub>3</sub> )	Sea-quark Sivers, TMDs
E1067 (para.) DarkQuest	2017-2021+(para.) 2021+ (dedicated)	p + any targets	dark photon, dark Higgs, ALP
E1027	202x	Pol. p- beam +	<ul><li>quark Sivers</li><li>TMD, spin</li></ul>

# Where we are Going

#### TMDs probed via DY at SeaQuest

**Boer-Mulders functions:** 

- Unpolarized Drell-Yan:  $d\sigma_{DY} \propto h_1^{\perp} \overline{h_1}^{\perp} \cos(2\phi)$ 

Sivers functions:

- Single transverse spin asymmetry in polarized Drell-Yan:

$$A_N^{DY} \propto f_{1T}^{\perp}(x_q) f_{\overline{q}}(x_{\overline{q}})$$

E1039, E1027

E906, E1039, E1027

Transversity distributions:


- Double transverse spin asymmetry in polarized Drell-Yan:

```
A_{TT}^{DY} \propto h_1(x_q) h_1(x_{\overline{q}}) E1027
```

- Drell-Yan and SIDIS involve different combinations of TMDs
- Drell-Yan does not require knowledge of the fragmentation functions
- T-odd TMDs are predicted to change sign from DIS to DY

(Boer-Mulders and Sivers functions)

Remains to be tested experimentally! →COMPASS, RHIC, EIC/SeaQuest for sea quarks



Please Join The Effort (dustin@virginia.edu)

- https://spinquest.fnal.gov/
- http://twist.phys.virginia.edu/E1039/

